



# **NOX Tiltrotators** and Accessories



# **NOX** Tiltrotators



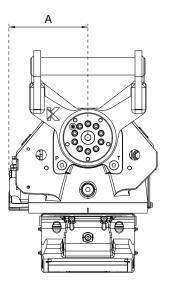
#### Four Facts about the use of Tiltrotators:

PRODUCTIVITY AND PROFITABILITY: Manage the same amount of work in less time.

SAFETY: The NOX Tiltrotator complies with all current safety regulations and helps the operator and surrounding workforce to achieve an accident-free environment.

VERSATILTY AND FLEXIBILITY: Increase the use of your machine dramatically and accept more jobs. Especially in conjunction with the NOX.

READY FOR THE FUTURE: The NOX tiltrotator comes GPS-ready with its very modern NOXProp+ Control System. The most common 3D Machine Control Systems can be implemented. Even retroactively.

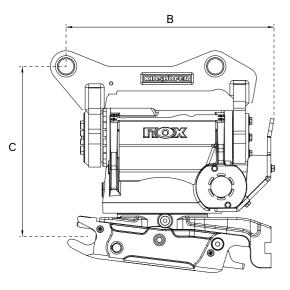


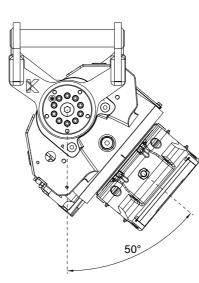
With our NOX Tiltrotator, your attachments can be rotated by 360° continuously and tilted by up

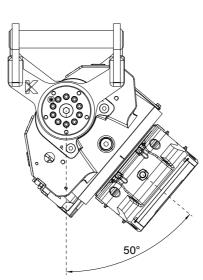
Therefore, the efficiency of your machine will be increased dramatically as time and resources

to 50° to both sides.

will be saved.













	TR045NOX	TR07NOX	TR11NOX
Operating weight	2.5 - 4.5t	4 - 7t	6 - 11t
Weight* (from)	150 kg	200 kg	320 kg
Width A* (from)	190 mm	205 mm	215 mm
Length B* (from)	435 mm	460 mm	580 mm
Height C* (from)	380 mm	420 mm	475 mm
Recomm. bucket width max.	1,100 mm	1,200 mm	1,300 mm
Breakout force max. (ISO)	40 kN	50 kN	75 kN
Breakout torque max.	29 kNm	40 kNm	79 kNm
Tilt angle	2 x 45°	2 x 50°	2 x 50°
Tilt torque (constant)	6.5 kNm	11 kNm	16 kNm
Rotation speed	8.5 per min	8.5 per min	8.5 per min
Rotation torque	3,800 Nm	4,700 Nm	7,500 Nm
Hydraulic pressure max.	21 MPa	25 MPa	27 MPa
Recomm. pump capacity CSP	30-80 l/min	30-80 l/min	40-100 l/min
Recomm. pump capacity DF04/06/10	15 / 32 l/min	15 / 32 l/min	21 / 40 l/min
Electric swivel	-	optional	optional



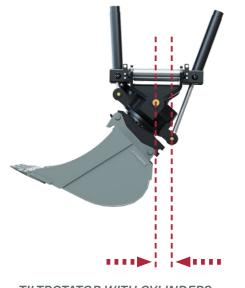




6 9	0	6
TR14NOX	TR19NOX	TR25NOX
10 - 14t	14 - 19t	19 - 25t
485 kg	580 kg	860 kg
240 mm	230 mm	260 mm
610 mm	645 mm	845 mm
565 mm	580 mm	650 mm
1,600 mm	1,700 mm	2,000 mm
110 kN	150 kN	170 kN
145 kNm	200 kNm	250 kNm
2 x 50°	2 x 50°	2 x 50°
31 kNm	40.5 kNm	51.7 kNm
8.5 per min	8.5 per min	8.5 per min
11,000 Nm	12,000 Nm	15,000 Nm
30 MPa	30 MPa	30 MPa
80-160 l/min	100-180 l/min	120-200 l/min
40 / 45 l/min	60 / 50 l/min	70 / 70 l/min
optional	optional	optional

<sup>\*</sup>Specifications depend on the machine configuration (upper bracket and lower quick coupler)


# **NOX** Powerful



TILTROTATOR WITH CYLINDERS
Minimum pivot point distance

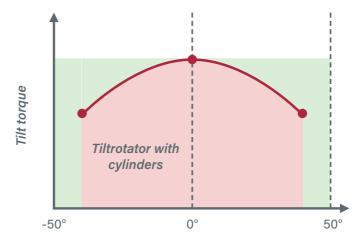


TILTROTATOR WITH CYLINDERS
Maximum pivot point distance

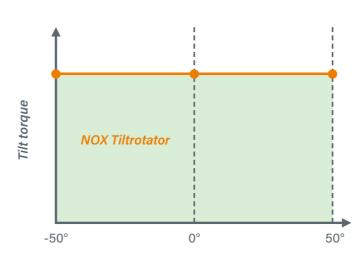


TILTROTATOR WITH CYLINDERS

Narrow tilt angle





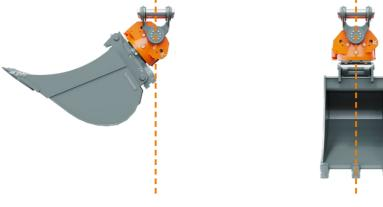


**nox** Tilt torque

The cylinderless, extremely flat drive provides for a very low height as well as a narrow width. An elliptic piston generates a high and constant tilt torque thanks to its single gearing. The robust cast housing features a high stability due to a special material alloy, guaranteeing a long life even under the toughest conditions. The extremely rugged and strong drive for difficult tasks has a proper greasing and is thus low-maintenance.

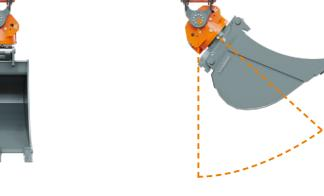
# **nox** Tilt angle

360° continuous rotation and up to 2 x 50° tilt angle turn your machine into a multifunctional allrounder, increasing the flexibility and efficiency of all your attachments.




NOX TILTROTATOR

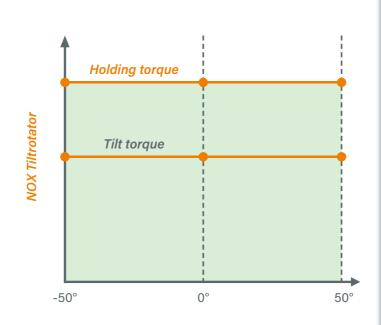
No pivot point, therefore high and constant tilt torque



NOX TILTROTATOR

Maximum tilt angle (max. 2 x 50°)





# **NOX**Holding torque

The NOX Tiltrotators are equipped with counter-balance valves, providing firm load holding in the desired position.

# **NOX** Tiltrotator

#### SYSTEM:

#### **UPPER BRACKET & LOWER QUICK COUPLER**

The Tiltrotator can be mounted directly to the excavator arm (direct mount) or it can be "Sandwich" mounted to the excavator by a quick coupler. Preferably, the excavator coupler is the same as the lower quick coupler on the NOX Tiltrotator, but it is not necessarily required. The Tiltrotator can thus be uncoupled and coupled again in no time. The lower quick coupler allows for a safe and fast exchange between attachments.

#### **DESIGN:**

#### SELF-CONTAINED UNIT

The compact design with its fully integrated tilt and rotation unit provides highest safety against damage. There are no protruding cylinders or piston rods that can be damaged, increasing the reliability of the NOX. In addition, the low design maintains higher breakout forces of the machine.



#### SET-UP:

#### COMPACT DESIGN

The cylinderless, extremly low and narrow built drive unit allows for very narrow bucket width, that are usually not wider than the excavator boom. Therefore, digging down in deep trenches becomes possible and very easy.

#### **SAFETY:**

#### SAFE WORKING AREA

The increased working radius reduces the need for repositioning your excavator to a minimum. Manual works such as manual digging in the danger zone by a co-worker are not necessary, as these works can be managed from the excavator cabin with the NOX Tiltrotator. The S-Lock quick coupler with front-lock prevents the attachments from falling down unintendedly.

# **nox** Benefits

#### **FLEXIBLE OPERATION**

Fast and uncomplicated response to requirements to be more competitive.

#### HIGHER SAFETY

Manual works within the danger area are reduced to a minimum.

#### LESS WEAR

The compact and extremely robust design without hydraulic cylinders lowers the risk of damages.

#### **HIGHER EFFICIENCY**

Working more efficiently saves consumables and labor costs and reduces the required working times. The tasks can thus be finished faster and the wear is kept to a minimum.



#### **WORM DRIVE**

The oversized worm gear absorbs shock loads with ease. The compact diameter and yet high torque ensures a very slim design, hence keeps the overall width of the NOX extremely small.



#### **HOUSING**

The robust cast housing features a high stability due to a special material alloy, guaranteeing a long life even under the toughest conditions. The integrated motor cover protects the hydraulic motor of the worm drive from damage from below. The quality of our precision components is ensured by 3D coordinate measuring machines with tactile and optical measuring sensors.



#### HIGH-FLOW SWIVEL

The optional high-flow swivel provides industry leading flows for attachments that require more flow to operate properly. As an option, an electric rotary unit for quick coupler sensors and attachments with switch valve (mainly in railway construction) can be used.

#### INTEGRATED GRIPPER TRG

With the integrated gripper you get an additional attachment for handling poles, tubes and curb stones.

The gripper is integrated at the lower quick coupler and does not affect the height or the attachment cross-movement.

Gripper module also available as attachment version F-H with different adapter systems.



#### RAILROAD GRIPPER RR-TRG

The RR-TRG gripper has been designed espacially for heavy duty tasks, such as gripping railroad sleepers or rails. The extremely strong gripper module has been constructed for efficient gripping at a 40° angle. The gripper unit can be



# Optional accessories









Туре	Opening	Closing time	Closing force	Capacity
TRG07	424 mm	1.5 sec.	7.5 kN	300 kg
TRG11	644 mm	1.5 sec.	10 kN	500 kg
TRG19	825 mm	3.0 sec.	18.5 kN	900 kg
TRG25	1,050 mm	2.0 sec.	19.5 kN	1,400 kg
RR-TRG	822 mm	3.9 sec.	30.1 kN	5,000 kg
The RR-TRO	G gripper is only a	available for TR19	NOX and TR25	NOX.

Version: 2024-V1

# **nox** Flexibility

#### **MOUNTING TO EXCAVATOR ARM**

When mounting the NOX Tiltrotator directly to the excavator dipper, the tiltrotator can use its maximum force. The "Sandwich" mounted Tiltrotator features a quick coupling adapter at the top to accept pick up by the machine coupler.

#### **DIRECT MOUNT**

> Lower height > Higher force transmission





#### "SANDWICH"-STYLE MOUNT

> Can be used with different excavators of the same class > Can be uncoupled to use attachments that do not require a Tiltrotator





#### **QUICK CHANGE ADAPTATIONS:**

#### COMPATIBLE ADAPTATIONS FOR YOUR REQUIREMENTS

All attachments can be supplied with the compatible L-Lock, S-Lock or D-Lock adaptors. To ensure compatibility with your existing systems, Kinshofer also offers adaptations for all common quick change systems.



# Functional exchange, depending on demands!

As a global company we know that customers of different regions become familiar with certain styles and characteristics of products, including quick couplers.

We constantly improve our designs for higher productivity and greater safety and we also understand that customers may already own existing products which require a compatible coupler solution to keep on usig them. We are generally differentiating between three different quick coupler systems:

#### **FULLY HYDRAULIC QUICK COUPLER SYSTEM**



SYSTEM OPEN-S



SYSTEM LIEBHERR & SYSTEM LIEBHERR + LIKUFIX



SYSTEM OILQUICK

#### **HYDRAULIC QUICK COUPLER SYSTEM**



SYSTEM S-LOCK



SYSTEM L-LOCK



SYSTEM D-LOCK



SYSTEM OILQUICK



SYSTEM LIEBHERR

**MECHANIC QUICK COUPLER SYSTEM** 



SYSTEM S-LOCK





SYSTEM L-LOCK

SYSTEM OILQUICK



SYSTEM LIEBHERR

#### FULLY HYDRAULIC QUICK COUPLERS

Fully hydraulic quick couplers connect the worktool mechanically as well as hydraulically without leaving the cabin. No need to connect hoses anymore.

#### HYDRAULIC QUICK COUPLERS

The hydraulic quick coupler allows for an efficient and safe mounting of the attachment without leaving the cabin. The spring-pretensioned locking pins provide for a force-fit connection without play. Besides the special spring-locking system, the carrier pin (system S-Lock) is also secured mechanically. The attachment cannot get loose.

#### **MECHANIC QUICK COUPLERS**

An automatic spring-locking system facilitates the coupling of the tool. By simply turning a socket, the coupler is opened or closed for the tool exchange. This provides a high functional safety; the spring loaded system is over-center locking. Besides the special spring-locking system, the carrier pin is also secured mechanically.

# **DOX** Control

#### NOXProp+ & NOXProp CSP - CONTROL SYSTEM

Although this control system only requires one hydraulic function from the excavator, all Tiltrotator functions can be used at the same time. Also functions like steering/driving control, boom swing and dozer blade etc. can be controlled optionally. All functions are controlled proportionally and a separate control system is installed at the excavator. The joysticks of the machine will be replaced by new joysticks provided by KINSHOFER.

#### **KEY FEATURES NOXProp+**

- ▶ Optimal NOX performance thanks to perfectly adjusted control
- Bright and high-definition touchscreen
- Autocalibration
- Position indicator at the display
- ▶ 4 different user profiles with up to 10 tool profiles (more flexibility)
- ▶ CAN Bus system
- All main settings can be adjusted directly on the touchscreen, no laptop/ smartphone necessary
- Direct mode: When the NOX is disconnected, it is possible to control the original AUX lines in both directions
- Connectivity (WiFi, LTE, GPS, Bluetooth)
- Easy installation
- Integration with 2D/3D excavation system NOXGeo
- BIM-ready



NOXProp+ TOUCHSCREEN

#### **MACHINE REQUIREMENTS**

CSP - NOXProp+ & NOXProp

- ▶ Single-acting hydraulic circuit (hammer line)
- Pressure line Tank line (free return directly to tank)



**CONTROL UNIT** 

#### KEY FEATURES NOXProp

- > All functions can be controlled proportionally
- > All parameters can be adjusted individually with laptop
- 4 different user profiles with up to 10 tool profiles (more
- ▶ Direct mode: When the NOX is disconnected, it is possible to control the original AUX lines in both directions.

# NOXProp+ Control system

The NOXProp+ control system provides more safety and precision. NOX Tiltrotator, quick coupler and attached tools are controlled effectively and conveniently with ergonomic joysticks by the smart NOXProp+. Easily retrofittable for

Features are the individual function setting and the easy menu navigation thanks to the corresponding touchscreen. Integrated GPS, LTE, Bluetooth and WiFi link your machine with the digital workplace.



**BG-MODULE CONNECTOR** 

The L8 is the multifunctional ergonomic joystick grip that

design. You can control two roller functions simultaneously

with your thumb and index finger. Up to three rollers can be

installed, two for the thumb and one for the index finger. On the grip there is room for up to nine buttons, meaning

has set a new standard with its innovative, functional

that most functions can be gathered in a small area. (Joysticks must be replaced when CSP - NOXProp+ or

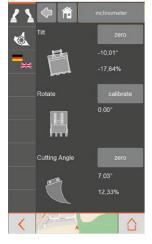
#### **TOUCHSCREEN:**

**ERGONOMIC CONTROL UNIT** 

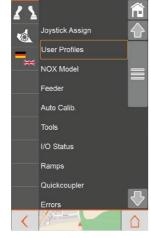
- ▶ Highly bright display legible even at direct sunlight
- ▶ Easy switch between different profiles
- ► Locking/unlocking of quick coupler
- ▶ Sensor control of the quick coupler
- ➤ Tool profile settings
- ▶ Adjustment of single function speed
- ▶ Reliable ram mount



Home display attachment & quick coupler



Geometry overview of attachment and interface to 2D/3D systems



Easy and logical menu navigation



Individual function configuration of joystick buttons





JOYSTICK OPTION

**Joysticks** 

NOXProp is installed.)

**OPTIONALLY EXTENDABLE:** 



ADDITIONAL PROP JOYSTICK OPTION



JOYSTICK OPTION

Version: 2024-V1

# **DOX** Control

#### DF04

#### CONTROL SYSTEM

The DF04 control system requires 2 double-acting hydraulic circuits. Only two functions, e.g. rotation and tilting, can be realized simultaneously. In order to control the attachment or the quick coupler, one of the two hydraulic circuits is separated by a switch valve, installed on the NOX Tiltrotator. Therefore, up to two extra functions, e.g. quick coupler, can be realized.

#### **MACHINE REQUIREMENTS FOR DF04**

- Hydraulic rotation circuit to control the NOX rotation
- Hydraulic circuit with high flow controls tilt, additional functions and quick coupler
- Control system for switch between tilt, additional functions and quick coupler
- One free ON/OFF button at existing joysticks to control the switch between the different functions



**DF04 CONTROL UNIT** 

#### **DF06**

#### CONTROL SYSTEM

The DF06 control system requires 2 double-acting hydraulic circuits for the rotation and tilt movement of the NOX Tiltrotator. For the use of a hydraulic quick coupler, an additional circuit is required. The tilt function can be switched by pressing a button on the joystick to the extra function controlling e.g. the opening and closing of a grab.

#### **MACHINE REQUIREMENTS FOR DF06**

- ▶ Hydraulic rotation circuit to control the NOX rotation
- Hydraulic circuit with high flow controls tilt and extra function, e.g. grab
- Control system to switch between tilt and extra function
- One free ON/OFF button at existing joysticks to control the switch between tilt and extra function
- Original joysticks remain
- No additional control required all hydraulic circuits
- Each function needs a double-acting hydraulic circuit

#### **DF10**

#### DIRECT FEED SYSTEM

The DF10 control system requires at least 2 double-acting hydraulic circuits for the rotation and tilt movement of the NOX Tiltrotator. Including the lines of the quick coupler function, two other hydraulic circuits, e.g. open/close grab and open/close intergrated gripper, can be connected to the NOX Tiltrotator. Furthermore, an additional drain line can be

#### **MACHINE REQUIREMENTS FOR DF10**

- ▶ For complete control of the NOX, 4 double-acting hydraulic circuits are required: rotation, tilt, extra function 1 and extra function 2 (gripper), one quick coupler circuit
- Special solution: division of one hydraulic circuit with a switch valve, so two different functions can be controlled by one control circuit. The switch valve has to be installed at an adequate place at the carrier machine or the NOX
- ▶ No additional control required all hydraulic circuits on the excavator
- Original joysticks remain
- ▶ No valves or cables on the NOX required
- Each function needs a double-acting hydraulic circuit
- Minimal configuration: 2 hydraulic circuits (tilt and rotation) when mechanical quick coupler and no hydraulic attachment

# DF04, DF06 & DF10 Control systems

# CSP-NOXProp+ HYDRAULIC LINES HYDRAULIC LINES



HYDRAULIC LINES

HYDRAULIC LINES

#### NOXProp+ DF04 **DF06 DF10** $\langle \rangle$ NOXGeo (GPS-ready) $\checkmark$ $\bigcirc$ $\bigcirc$ $\bigcirc$ Autocalibration $\bigcirc$ $\bigcirc$ Angle position indication $\bigcirc$ $\langle \rangle$ Individual operator settings $\langle \rangle$ $\bigcirc$ $\bigcirc$ Individual speed setting $\bigcirc$ $\bigcirc$ $\langle \rangle$ Touchscreen in cabin $\langle \rangle$ $\bigcirc$ $\bigcirc$ $\bigcirc$ Trouble shooting on display $\langle \rangle$ $\bigcirc$ $\bigcirc$ $\bigcirc$ Connectivity tools (Bluetooth, LTE, WiFi) $\checkmark$ Fully proportional control depending on machine depending on machine depending on machine $\bigcirc$ $\bigcirc$ Changing roller position $\bigcirc$ $\langle \rangle$ Individual tool settings $\bigcirc$ $\langle \rangle$ Tilt, rotation & extra in same movement depending on machine $\bigcirc$ High flow attachment $\bigcirc$ $\bigcirc$ Quick coupler safety sensors $\langle \rangle$ $\bigcirc$ Quick coupler control $\bigcirc$ $\bigcirc$ $\bigcirc$ Driving/steering function Fleet management $\bigcirc$ $\bigcirc$ Machine assistance systems





# system depending on the machine's hydraulic configuration

Always the right control

The table provides a quick overview on the different functions and for which control system they are available. Short summary on machine requirements:

CSP: NOXProp+ Hammer/shear circuit

2 x proportional double-acting circuits

#### DF06

2 x proportional double-acting circuits (tilt and rotation) 1 x hydraulic quick coupler circuit

2 x proportional double-acting circuits (tilt and rotation)

1 x hydraulic quick coupler circuit

1 x double-acting high pressure circuit (compactor)

1 x double-acting low pressure circuit (gripper)

# **NOX** Sensors

#### **NOXGeo**

#### SENSOR TECHNOLOGY

With the NOXGeo, sensors send position data to the digital control at the NOXprop+ touchscreen in the driver's cabin. Thereby, the attachments are connected to the digital technology of the excavator/ machine control. The NOXGeo system also allows the functionality to interface with 2D/3D systems of all common manufacturers thanks to the open system.



#### **GPS**

#### INTEGRATION OF 2D/3D SYSTEMS

It is possible to integrate various makes of GPS into the NOX control system. Thanks to the GPS you can use the excavator to collect and define points. Connect the computer of the machine via the integrated GSM-modem to get fast support and transfer data. With our 3D-system you can take the last step towards machine



/ Dig 🍳



#### **TILT SENSOR** TILT MOVEMENT



The exact position of the tiltrotator's tilt movement and the attachment is transferred directly to the control display in the driver's cabin by means of the tilt sensor.

#### **ROTATION SENSOR** ROTATION MOVEMENT



The KINSHOFER rotation sensor shows the exact position of the tiltrotator and the attachment during rotation. The determined data is transferred directly to the control display in the driver's cabin.

# **NOXGeo** Sensor technology

By means of the sensors, the manual staking out of the work area by a person is reduced, as the precise dimensioning is shown on the display in the driver's cabin. The controlled and exact excavation of the required amount results in large time savings and reduced fuel consumption. Furthermore, the attachments and the carrier wear less.

KINSHOFER equips the NOX Tiltrotator with the rotation sensor, the tilt sensor comes from the 2D/3D system provider. In combination with certain excavator systems and makes, the NOXGeo system allows for an auto-turning

#### SYSTEM:

#### **SMARTTAG**

The SmartTag is a microcontrol-based tool with a communication functionality via mobile radio and an internal storage to locally back up operating information, error information, etc. The unit only measures 15 cm, it is waterproof, shock resistant, thermo-stable from -25 up to 80 °C, shockproof and has an internal energy supply for approx. 2 years.

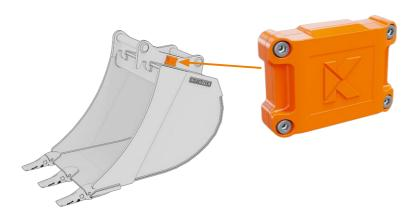
The tool management system consists of a SmartTag at the

release of the data exchange can be set individually.

attachment as well as its interconnection with the terminal and/ or cloud. The SmartTag measures vibrations and positions of the

attachment. This information is directly transferred to the cloud via

LTE and is thus independent from the machine. From there, the data can be read with every terminal device. The way, frequency and send



# BLUETOOTH

#### **SMARTTAG**

**FUNCTIONS** 

#### GPS-TRACKING

The function GPS-tracking is used to detect the location of an attachment by entitled persons.

#### DIGITAL TYPE PLATE

The digital type plate provides the identical data as does the mechanical type plate like serial number, name and weight, as well as operating pressure.

#### PREVENTIVE MAINTENANCE

This function is used for issuing a service recommendation in which a preventive service for the respective attachment will be recommended in order to prevent downtimes.

#### FLEET MANAGEMENT CONNECTION

#### ACCELERATION MEASUREMENT

This function of the three-axle acceleration sensors is the detection of the attachment's position as well as of shock

#### BLUETOOTH-CONNECTIVITY

for tool recognition.

#### THEFT PROTECTION

This function shall be used to find an attachment by locating.

#### **WORKING HOURS**

Especially important for rental companies - working hours can be recorded and reported.

# **SmartTag** Tooltracker

The SmartTag and the cloud-based tool management support the driver and operator with the efficient choice and detection of suitable tools for each special task. Operators have their complete fleet under control and thus avoid downtimes and maximize their tool workload.

The SmartTag combines two up to now separated functions in one sensor: tool detection and tracking. As digital type plate, the tool tracker files information on geometries, name, manufacturer, year, ID and operation (e.g. required operating pressure of attachment). At the same time, it gathers, analyzes and detects operating hours, cycles and work processes. Thansk to GPS position and timestamp, you receive data like when and where an attachment had been put down and how it had been used.

**NETWORKING:** 

DATA EXCHANGE

# **NOX** Attachments

#### **LANDSCAPING**

The NOX Tiltrotator provides a third dimension, resulting in a reduced need to reposition your carrier machine. Ground damages and subsequent recultivation works are minimized. When laying out



a garden or protecting slopes from erosion, the functionality of the NOX strongly shortens the construction

#### **GENERAL CONSTRUCTION**

Excavation or filling works can be realized precisely thanks to the NOX Tiltrotator with its tilt and turn function. The work can be done within the reach of the excavator arm without repositioning the



carrier machine in a faster and more profitable way. The working safety on site is also increased when handling construction material.

#### **RAIL CONSTRUCTION**

Thanks to the NOX Tiltrotator, a lot of works that are difficult or impossible in rail construction due to the limited lateral mobility of the carrier machine can be realized. Works under already existing

rails or at slopes as well as the exact positioning of sleepers are possible without repositioning the excavator thanks to the tilt and turn function.



#### **ROAD CONSTRUCTION**

When constructing roads, time is a crucial factor, but also precision and safety when e.g. levelling grounds, working at embankments or excavating soil. Thanks to the tilt and turn function of the



NOX Tiltrotator, all works can be managed safely from the driver's cabin and less manpower is required in the danger area.









#### **SEWAGE WORKS**

Working in sewer systems is characterized by little space and narrow areas. With a NOX Tiltrotator you can easily dig around gully wells or excavate from the required angle without repositioning the excavator. The endless rotation and the tilt angle

to both sides allows for the exact positioning of the attachment.



## **CABLE DUCT WORKS**

The NOX Tiltrotator enables precise working under, in between or close to already existing cables. By tilting and turning the attachment in the required position, you can reduce manual cable duct works.



When maintaining existing cable ducts or installing new ones, works can be realized much more effectively and after all more safely.

#### **MATERIAL HANDLING**

Precise handling of e.g. palletized curbstones is no problem with the NOX Tiltrotator. The high and constant holding torque allows for a safe holding of loads. When operating in narrow areas, loads can be held e.g. around scaffolding or lifted

over a fence.



#### **DEMOLITION**

The immediate separation of debris at the demolition site saves a lot of time and recycling costs. Some building materials have to be disposed separately and with the NOX Tiltrotator you can separate those precisely from the other

materials. After loading the material, the construction site can be cleared with e.g. a brush mounted to the



# NOX

# Large variety of KINSHOFER attachments




# 4-Grip

Easy mounting - easy handling of your tasks: that is our new 4-Grip for our demolition and sorting grabs of the D-series up to 9t operating weight as well as our multi purpose grabs of the A-series up to 9t. The device is easily bolt onto the shells and you can grab concrete units, curbstones etc. smoothly.

Thanks to its special kinematics you can grab items not only when closing the shells but also when opening. Shaft rings can be loaded and unloaded fast and easy without damaging them!

- **▶ Economic solution**, as it is only an accessory that increases the flexibility of your attachment
- **▶** Robust design
- ▶ Plastic compression rolls avoid damage of the material
- **▶ Fast and easy mounting and removal** on site
- ▶ Low additional weight: only 28 kg in total
- ▶ High load capacity of max. 900 kg (depending on model)




Tiltrotator TR045NOX						
Туре	Breakout force max. (ISO)	Tilt angle	Tilt torque	Rotation torque	Weight	Operating weight
	(kN)	(°)	(kNm)	(kNm)	(from kg)	(t)
TR045NOX	40	2 x 45°	6.5 constant	3.8	150	2.5 - 4.5

**Standardpackage:** TR045NOX, upper bracket direct mount, quick coupler system S-Lock, NOX-Control DF10 Other adapter, quick coupler & control systems on request.



Gripper modu	le			
Туре	Opening	Closing force	Load capacity	Weight
	(mm)	(kN)	(kg)	(from kg)
F07H	424	7.5	300	77
Package cons	ists of: gripper with integra	ted adapter		

Other adapter systems on request.



Profile buckets	;				
Туре	Bucket types	Width	Volume	Weight	
		(mm)	(liter)	(kg)	
SKP4-130	grading bucket	1,100	130	90	
SKK4-60	cable bucket	300	60	50	
Package consists of: grading bucket / cable bucket adapter system S-I ock (S40)					

Other bucket types, widths or volumes on request.



Fork tines					
Туре	Tine adjustment	Load capacity max.	Width	Weight	Operating weight
		(mm)	(mm)	(kg)	(t)
GAF6	mechanical	1,900	1,000	140	3 - 6
GAH6	hydraulically	1,900	1,000	160	3 - 6
Package con	sists of: fork tines, fran	me with adapter syster	n S-Lock (S40)		

Other adapter systems on request.











Demolition and sorting grabs with #PXdrive or hydraulic cylinder							
Туре	Width	Opening	Volume	Weight	Operating weight	Load capacity form locking	Closing force
	(mm)	(mm)	(liter)	(kg)	(t)	(kg)	(kN)
D05TR-40 HPX	420	1,045	75	240	3 - 6	1,500	18
D05TR-40	420	1,212	60	160	3 - 6	1,500	21.5

Package consists of: demolition and sorting grab, hydraulic block for HPX, adapter system S-Lock (S40)

Available as an option: 4-Grip

Other adapter systems on request.

Multi purpose grabs with #PXdrive or hydraulic cylinder							
Туре	Width	Opening	Volume	Weight	Operating weight	Load capacity form locking	Closing force
	(mm)	(mm)	(liter)	(kg)	(t)	(kg)	(kN)
A05TR-40 HPX	386	1,043	70	225	3 - 6	1,500	18
A05TR-40	386	1,233	70	165	3 - 6	1,500	21
Package consists of: multi purpose grab, hydraulic block for HPX, adapter system S-Lock (S40)							

Available as an option: 4-Grip Other adapter systems on request.

4-Grip				
Туре	For grab types	Load capacity	Weight	Operating weight
		(kg)	(kg)	(t)
KM 685-05-D04-A04	D05TR / A05TR	600	24	<6

Compactor wheel				
Туре	Diameter compactor wheel	Width compactor wheel	Weight	Operating weight
	(mm)	(mm)	(kg)	(t)
KRC1-400	500	400	300	1.5 - 4
Package consists of: co	ompactor wheel			

#### Tiltrotator TR07NOX **Breakout force** Tilt Rotation Weight Operating max. (ISO) angle torque torque weight (kN) (°) (kNm) (kNm) (from kg) (t) TR07NOX 50 2 x 50° 4 - 7

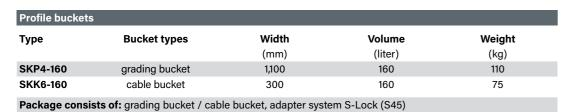
Standardpackage: TR07NOX, upper bracket direct mount, quick coupler system S-Lock, NOX-Control DF10

Other adapter, quick coupler & control systems on request.


nox
6

Gripper module	•						
Туре	Opening	Closing force	Load capacity	Weight			
	(mm)	(kN)	(kg)	(from kg)			
TRG07	424	7.5	300	40			
F07H	424	7.5	300	77			
Package consists of: gripper / gripper with integrated adapter							

Other adapter systems on request.



Other bucket types, widths or volumes on request.



Levelling bars with roller							
Туре	Width	Weight	Operating weight				
	(mm)	(kg)	(t)				
AVB 8-1800	1,800	200	<8				
AVB 8-2100	2,100	300	<8				
AVB 8-2200	2,200	420	<8				
Package consists of: levelling bar with roller, adapter system S-Lock (S45)							

Other adapter systems on request.




Fork tines								
Туре	Tine adjustment	Load capacity max.	Width	Weight	Operating weight			
		(mm)	(mm)	(kg)	(t)			
GAF6	mechanical	1,900	1,000	140	3 - 6			
GAH6	hydraulically	1,900	1,000	160	3 - 6			
GAF8	mechanical	1,900	1,200	190	6 - 8			
GAH8	hydraulically	1,900	1,200	210	6 - 8			
Package cor	Package consists of: fork tines, frame with adapter system S-Lock (S45)							

Other adapter systems on request.

Version: 2024-V1















Demolition and sorting grabs with HPXdrive or hydraulic cylinder								
Туре	Width	Opening	Volume	Weight	Operating weight	Load capacity form locking	Closing force	
	(mm)	(mm)	(liter)	(kg)	(t)	(kg)	(kN)	
D07TR-45 HPX	470	1,350	150	310	5 - 8	2,000	18	
D07TR-45	470	1,345	90	180	5 - 8	2,000	21	

Package consists of: demolition and sorting grab, hydraulic block for HPX, adapter system S-Lock (S45)

Available as an option: 4-Grip

Other adapter systems on request.

Multi purpose grabs with HPXdrive or hydraulic cylinder								
Туре	Width	Opening	Volume	Weight	Operating weight	Load capacity form locking	Closing force	
	(mm)	(mm)	(liter)	(kg)	(t)	(kg)	(kN)	
A07TR-45 HPX	450	1,344	145	305	5 - 8	2,000	18	
A07TR-45	450	1,340	100	225	5 - 8	2,000	21	
Package consists	Package consists of: multi purpose grab, hydraulic block for HPX, adapter system S-Lock (S45)							

Available as an option: 4-Grip

Other adapter systems on request.

Clamshell buckets with #PXdrive								
Туре	Width	Opening	Volume	Weight	Operating weight	Load capacity	Closing force	
	(mm)	(mm)	(liter)	(kg)	(t)	(kg)	(kN)	
C07TR-40 HPX	400	1,110	115	295	3 - 7	3,000	22	
C07TR-50 HPX	500	1,110	140	310	3 - 7	3,000	22	
C07TR-60 HPX	600	1,110	170	325	3 - 7	3,000	22	

Package consists of: clamshell bucket, hydraulic block for HPX, adapter system S-Lock (S45)

Other adapter systems on request.

4-Grip				
Туре	For grab types	Load capacity	Weight	Operating weight
		(kg)	(kg)	(t)
KM 685-05-D06/09-A06/09	D07TR & A07TR	600	28	<11

Туре	Diameter compactor wheel	Width compactor wheel	Weight	Operating weight
	(mm)	(mm)	(kg)	(t)
KRC2-500	600	500	330	4 - 8

Optional adapter systems and other widths on request.

Cone crusher bucket								
Туре	Rotation torque	Speed range	Drum diameter	Length	Weight	Operating weight		
	(Nm)	(rpm)	(mm)	(mm)	(kg)	(t)		
Cone Crusher	6,320 - 10,112	36 - 100	600	1,300	376	3 - 10		
Package consis	Package consists of: cone crusher bucket							

Optional adapter systems on request.

We reserve the right to amend specifications without prior notice! • www.kinshofer.com

#### **TR11NOX**

Tiltrotator TR11NOX							
Туре	Breakout force max. (ISO)	Tilt angle	Tilt torque	Rotation torque	Weight	Operating weight	
	(kN)	(°)	(kNm)	(kNm)	(from kg)	(t)	
TR11NOX	75	2 x 50°	16 constant	7.5	320	6 - 11	

Standardpackage: TR11NOX, upper bracket direct mount, quick coupler system S-Lock, NOX-Control DF10

Other adapter, quick coupler & control systems on request.


Gripper modul	e							
Туре	Opening	Closing force	Load capacity	Weight				
	(mm)	(kN)	(kg)	(from kg)				
TRG11	644	10	500	77				
F11H	644	10	500	131				
Package consists of: gripper / gripper with integrated adapter								

Other adapter systems on request.



Profile buckets							
Туре	Bucket types	Width	Volume	Weight			
		(mm)	(liter)	(kg)			
SKP6-300	grading bucket	1,300	300	200			
SKK10-160	cable bucket	300	160	75			
Package consists of: grading bucket / cable bucket, adapter system S-Lock (S50)							

Other bucket types, widths or volumes on request.



Levelling bars with roller						
Туре	Width	Weight	Operating weight			
	(mm)	(kg)	(t)			
AVB 8-1800	1,800	200	<8			
AVB 8-2100	2,100	300	<8			
AVB 8-2200	2,200	420	<8			
Package consists of	: levelling bar with roller, ada	pter system S-Lock (S50)				

Other adapter systems on request.



Туре	Tine adjustment	Load capacity max.	Width	Weight	Operating weight
		(mm)	(mm)	(kg)	(t)
GAF8	mechanical	1,900	1,200	190	6 - 8
GAH8	hydraulically	1,900	1,200	210	6 - 8
GAF12	mechanical	2,500	1,200	200	9 - 12
GAH12	hydraulically	2,500	1,200	220	9 - 12

Other adapter systems on request.





**Attachments for Tiltrotators** 











Demolition and sorting grabs with HPXdrive or hydraulic cylinder							
Туре	Width	Opening	Volume	Weight	Operating weight	Load capacity form locking	Closing force
	(mm)	(mm)	(liter)	(kg)	(t)	(kg)	(kN)
D11TR-50 HPX	520	1545	220	360	7 - 12	2,500	15.3
D11TR-50	520	1665	165	305	7 - 12	2,500	24

Package consists of: demolition and sorting grab, hydraulic block for HPX, adapter system S-Lock (S50)

Available as an option: 4-Grip

Other adapter systems on request.

Multi purpose grabs with #PX&rive or hydraulic cylinder							
Туре	Width	Opening	Volume	Weight	Operating weight	Load capacity form locking	Closing force
	(mm)	(mm)	(liter)	(kg)	(t)	(kg)	(kN)
A11TR-50 HPX	500	1,545	210	365	7 - 12	2,500	15.3
A11TR-50	500	1,650	175	310	7 - 12	2,500	25
						0 1 (0)	

Package consists of: multi purpose grab, hydraulic block for HPX, adapter system S-Lock (S50)

Available as an option: 4-Grip

Other adapter systems on request.

Clamshell buckets with HPXdrive								
Туре	Width	Opening	Volume	Weight	Operating weight	Load capacity form locking	Closing force	
	(mm)	(mm)	(liter)	(kg)	(t)	(kg)	(kN)	
C11TR-40 HPX	400	1,250	145	265	5 - 11	3,000	22	
C11TR-50 HPX	500	1,250	180	295	5 - 11	3,000	22	
C11TR-60 HPX	600	1,250	220	315	5 - 11	3,000	22	

Package consists of: clamshell bucket, hydraulic block for HPX, adapter system S-Lock (S50)

Other adapter systems on request.

4-Grip				
Туре	For grab types	Load capacity	Weight	Operating weight
		(kg)	(kg)	(t)
KM 685-05-D06/09-A06/09	D11TR & A11TR	900	28	<11

Compactor wheel							
Туре	Diameter compactor wheel	Width compactor wheel	Weight	Operating weight			
	(mm)	(mm)	(kg)	(t)			
KRC2-600	600	600	340	4 - 8			
KRC3-600	700	600	360	8 - 14			
Package consists of: col	mnactor wheel						

Optional adapter systems and other widths on request.

Cone crusher bucket								
Туре	Rotation torque	Speed range	Drum diameter	Length	Weight	Operating weight		
	(Nm)	(rpm)	(mm)	(mm)	(kg)	(t)		
Cone Crusher	6,320 - 10,112	26 - 57	600	1,300	376	3 - 10		
Package consis	ts of: cone crushe	r bucket						

Optional adapter systems on request.

Note: Other attachments and adapters from other manufacturers on request



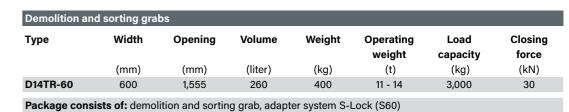
Standardpackage: TR14NOX, upper bracket direct mount, quick coupler system S-Lock, NOX-Control DF10

Other adapter, quick coupler & control systems on request.









Other adapter systems on request.

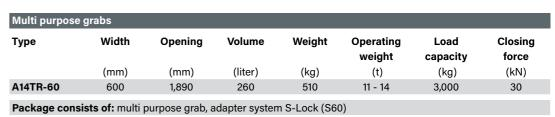
Gripper module	;			
Туре	Opening	Closing force	Load capacity	Weight
	(mm)	(kN)	(kg)	(from kg)
TRG19	734	18.5	900	127
F19H	734	18.5	900	265

Package consists of: gripper / gripper with integrated adapter

Other adapter systems on request.








Other adapter systems on request.

Profile buckets						
Туре	Bucket types	Width	Volume	Weight		
		(mm)	(liter)	(kg)		
SKP14-600	grading bucket	1,600	600	390		
SKK14-250	cable bucket	300	250	110		

Package consists of: grading bucket / cable bucket, adapter system S-Lock (S60)

Other bucket types, widths or volumes on request.





Clamshell bucket									
Туре	Width	Opening	Volume	Weight	Operating weight	Load capacity	Closing force		
	(mm)	(mm)	(liter)	(kg)	(t)	(kg)	(kN)		
C14TR-60	600	1,645	245	510	11 - 14	4,500	39		
Package cons	ists of: clams	hell bucket, ada	apter system :	S-Lock (S60)					

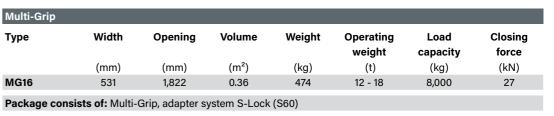
Other adapter systems on request.

Levelling bars with roller								
Туре	Width	Weight	Operating weight					
	(mm)	(kg)	(t)					
AVB 24-2500	2,500	420	<24					
AVB 24-2700	2,700	470	<24					
Package consists of	levelling bar with roller, ada	inter system S-Lock (S60)						

Other adapter systems on request.







Other adapter systems on request.

Fork tines					
Туре	Tine adjustment	Load capacity max.	Width	Weight	Operating weight
		(mm)	(mm)	(kg)	(t)
GAF18	mechanical	4,000	1,200	340	13 - 18
GAH18	hydraulically	4,000	1,200	340	13 - 18
Package con	sists of: fork tines, fran	ne with adapter syster	n S-Lock (S60)		

Other adapter systems on request.





Compactor wheel				
Туре	Diameter compactor wheel	Width compactor wheel	Weight	Operating weight
	(mm)	(mm)	(kg)	(t)
KRC3-600	700	600	360	8 - 14
Package consists of:	compactor wheel			

#### Tiltrotator TR19NOX **Breakout force** Tilt Rotation Weight Operating max. (ISO) angle torque torque weight (kN) (°) (kNm) (kNm) (from kg) (t) TR19NOX 150 2 x 50° 14 - 19

Standardpackage: TR19NOX, upper bracket direct mount, quick coupler system S-Lock, NOX-Control DF10

Other adapter, quick coupler & control systems on request.

Gripper module				
Туре	Opening	Closing force	Load capacity	Weight
	(mm)	(kN)	(kg)	(from kg)
TRG19	734	18.5	900	127
F19H	734	18.5	900	165
RR-TRG19	822	30.1	5,000	170
Package consists	s of: gripper / gripper wit	th integrated adapter		

Other adapter systems on request.

Profile buckets							
Туре	<b>Bucket types</b>	Width	Volume	Weight			
		(mm)	(liter)	(kg)			
SKP18-750	grading bucket	1,700	750	520			
SKK22-300	cable bucket	300	300	260			

Package consists of: grading bucket / cable bucket, adapter system S-Lock (S60)

Other bucket types, widths or volumes on request.

Levelling bars with roller							
Туре	Width	Weight	Operating weight				
	(mm)	(kg)	(t)				
AVB 24-2500	2,500	420	<24				
AVB 24-2700	2,700	470	<24				
Package consists of	: levelling bar with roller, ada	pter system S-Lock (S60)					


Other adapter systems on request.

Fork tines					
Туре	Tine adjustment	Load capacity max.	Width	Weight	Operating weight
		(mm)	(mm)	(kg)	(t)
GAF18	mechanical	4,000	1,200	340	13 - 18
GAH18	hydraulically	4,000	1,200	340	13 - 18
GAF20	mechanical	4,000	1,200	420	19 - 20
GAH20	hydraulically	4,000	1,200	420	19 - 20

Package consists of: fork tines, frame with adapter system S-Lock (S60)

Other adapter systems on request.





















Demolition and sorting grabs										
Туре	Width	Opening	Volume	Weight	Operating weight	Load capacity	Closing force			
	(mm)	(mm)	(liter)	(kg)	(t)	(kg)	(kN)			
D19TR-60	600	1,550	225	450	14 - 19	4,000	32			
D19TR-80	800	1,550	300	500	14 - 19	4,000	27			
D19TR-100	1,000	1,870	500	595	14 - 19	4,000	25			

Other adapter systems on request.

Multi purpose grabs									
Туре	Width	Opening	Volume	Weight	Operating weight	Load capacity	Closing force		
	(mm)	(mm)	(liter)	(kg)	(t)	(kg)	(kN)		
A19TR-60	600	1,900	300	570	14 - 19	4,000	27		
Package cons	sists of: multi	purpose grab, a	adapter systen	n S-Lock (S6	0)				

Other adapter systems on request.

Clamshell bucket										
Туре	Width	Opening	Volume	Weight	Operating weight	Load capacity	Closing force			
	(mm)	(mm)	(liter)	(kg)	(t)	(kg)	(kN)			
C19TR-60	600	1,655	245	575	14 - 19	4,500	42			
Package cons	ists of: clams	hell bucket, ada	apter system S	S-Lock (S60)						

Other adapter systems on request.

Multi-Grip							
Туре	Width	Opening	Volume	Weight	Operating weight	Load capacity	Closing force
	(mm)	(mm)	(m²)	(kg)	(t)	(kg)	(kN)
MG16	531	1,822	0.36	474	12 - 18	8,000	27
MG20	531	2,279	0.52	560	16 - 22	10,000	33
Package cor	nsists of: Multi-	Grip, adapter s	ystem S-Lock	(S60)			

Other adapter systems on request.

Compactor wheel						
Туре	Diameter compactor wheel	Width compactor wheel	Weight	Operating weight		
	(mm)	(mm)	(kg)	(t)		
KRC4-600	1,000	600	800	14 - 20		
Package consists of: compactor wheel						



Standardpackage: TR25NOX, upper bracket direct mount, quick coupler system S-Lock, NOX-Control DF10

Other adapter, quick coupler & control systems on request.

Gripper module						
Туре	Opening	Closing force	Load capacity	Weight		
	(mm)	(kN)	(kg)	(from kg)		
TRG25	1,137	19.5	1,300	224		
F25H	1,137	19.5	1,300	265		
RR-TRG25	822	30.1	5,000	187		
Package consists of: gripper / gripper with integrated adapter						

Other adapter systems on request.

Profile buckets							
Туре	Bucket types	Width	Volume	Weight			
		(mm)	(liter)	(kg)			
SKP24-1200	grading bucket	1,800	1,200	780			
SKK22-300	cable bucket	300	300	260			

Package consists of: grading bucket / cable bucket, adapter system S-Lock (S70)

Other bucket types, widths or volumes on request.

Levelling bars with roller					
Туре	Width	Weight	Operating weight		
	(mm)	(kg)	(t)		
AVB 24-2500	2,500	420	<24		
AVB 24-2700	2,700	470	<24		

Package consists of: levelling bar with roller, adapter system S-Lock (S70)


Other adapter systems on request.


Fork tines					
Туре	Tine adjustment	Load capacity max. (mm)	Width (mm)	Weight (kg)	Operating weight (t)
GAF20	mechanical	4,000	1,200	420	19 - 20
GAH20	hydraulically	4,000	1,200	420	19 - 20
GAF24	mechanical	5,000	1,200	440	21 - 24
GAH24	hydraulically	5,000	1,200	440	21 - 24

Package consists of: fork tines, frame with adapter system S-Lock (S70)

Other adapter systems on request.



















Demolition and sorting grabs							
Туре	Width	Opening	Volume	Weight	Operating weight	Load capacity	Closing force
	(mm)	(mm)	(liter)	(kg)	(t)	(kg)	(kN)
D25TR-84	840	1,890	380	725	18 - 25	5,000	42
D25TR-100	1,000	1,890	450	770	18 - 25	5,000	42
Package consists of: demolition and sorting grab, adapter system S-Lock (S70)							

Other adapter systems on request.

Multi purpose grabs							
Туре	Width	Opening	Volume	Weight	Operating weight	Load capacity	Closing force
	(mm)	(mm)	(liter)	(kg)	(t)	(kg)	(kN)
A25TR-70	700	2,038	400	815	18 - 25	5,000	38
Package consists of: multi purpose grab, adapter system S-Lock (S70)							

Other adapter systems on request.

Multi-Grip							
Туре	Width	Opening	Volume	Weight	Operating weight	Load capacity	Closing force
	(mm)	(mm)	(m <sup>2</sup> )	(kg)	(t)	(kg)	(kN)
MG20	531	2,279	0.52	560	16 - 22	10,000	33
Package consists of: Multi-Grip, adapter system S-Lock (S60)							

Other adapter systems on request.

Compactor wheel						
Туре	Diameter compactor wheel	Width compactor wheel	Weight	Operating weight		
	(mm)	(mm)	(kg)	(t)		
KRC4-800	1,000	800	900	14 - 20		
Package consists of: compactor wheel						

NOX Tiltrotators	Notes



## CONTACT

#### KINSHOFER Branches

Hauptsitz Deutschland: KINSHOFER GmbH

Raiffeisenstrasse 12 83607 Holzkirchen Tel.: +49 (0) 8021 88 99 0 Email: info@kinshofer.com www.kinshofer.com

Canada:
KINSHOFER North America
5040 Mainway Drive, Unit #11
Burlington, ON L7L 7G5
Tel.: +1 (905) 335-2856
Fax: +1 (905) 335-4529
Toll Free (North America): 1-800-268-9525
Email: sales-northamerica@kinshofer.com
www.kinshofer.com

#### United Kingdom: KINSHOFER UK Ltd.

Shipton Downs Farm Hazleton Cheltenham, Gloucestershire, GL54 4DX Tel.: +44 (0) 161 406 7046 Fax: +44 (0) 161 406 7014 Email: sales-uk@kinshofer.com www.kinshofer.com

# United States of America: KINSHOFER USA 6420 Inducon Drive

Suite G Sulte G
Sanborn, NY, 14132
Tel.: +1 (716) 731-4333
Toll Free (North America): 1-800-268-9525
Email: sales-usa@kinshofer.com
www.kinshofer.com

**KINSHOFER** France S.A.R.L. 8 Bis, rue Gabriel Voisin, CS 40003 F-51688 Reims Cedex 2 Tel.: +33 (0) 3 88 39 55 00 Fax: +33 (0) 3 88 79 06 75 Email: sales-france@kinshofer.com www.kinshofer.com



KINSHOFER is an ISO 9001 certified Company.
DVS ZERT is a registred trademark of DVS ZERT e.V., Düsseldorf.

#### **KINSHOFER** Subsidiaries

#### Nederland:

DEMAREC B.V. De Hork 32 NL-5431 NS Cuijk Tel.: +31 (0) 485 442300 Fax: +31 (0) 485 442120

info@demarec.com www.demarec.com

#### Australia:

Auger Torque Australia Pty Ltd.

481 Boundary Road, Darra Queensland 4076 Tel.: +61 (0) 7 3274 2077 Fax: +61 (0) 7 3274 5077 Email: sales@augertorque.com.au

www.augertorque.com.au

#### **United States of America:** Solesbee's LLC

2640 Jason Industrial Parkway Winston, GA 30187 Toll Free (North America): 1-800-419-8090 Email: sales@solesbees.com www.solesbees.com

#### Italia:

Cangini Benne S.r.l. Via Savio, 29/31 47027 IT-70056 Sarsina FC Tel.: +39 0547 698020 Fax: +39 0547 698021 Email: cangini@canginibenne.com www.canginibenne.com

## Deutschland:

Hydraulikgreifer-Technologie GmbH Handorfer Weg 19

31241 Ilsede Tel.: +49 (0) 5172 41 00 90 Email: info@hgt-greifer.de www.hgt-greifer.de

#### Sverige:

**RF System AB** Furutorpsgatan 6 SE-288 34 Vinslöv Tel.: +46 (0) 44 817 07 Fax: +46 (0) 44 859 63

Email: info@rf-system.se www.rf-system.se

#### Australia:

**Doherty Couplers & Attachments Ltd.** PO Box 701, Annerley (Brisbane) QLD, 4103 Tel.: +61 1 800 057 021

Email: sales@dohertydirect.net www.dohertydirect.net

Auger Torque China CO., Ltd.

Baozhan Rd, Tongyi Industry Zone Dongwu, Yinzhou, Ningbo China 315114

Tel.: + 86 (0) 574 8848 8181 Fax: + 86 (0) 574 8848 8687 Email: john.hu@attachmenttorque.com www.augertorque.com

#### Italia:

Trevi Benne S.p.A. Via Bergoncino, 18 IT-36025 Noventa Vicentina VI Tel.: +39 0444 760773 Fax: +39 0444 861182

Email: info@trevibenne.it www.trevibenne.it

#### **United Kingdom:**

**Auger Torque Europe Limited** 

Hazleton Cheltenham, GL54 4DX Tel.: +44 (0) 1451 861 652

Fax: +44 (0) 1451 861 660 Email: sales@augertorque.com www.augertorque.com

#### New Zealand:

**Doherty Engineered Attachments Ltd.** 

PO Box 9339, Greerton Tauranga 3142 Tel.: +64 7 574 3000 Fax: +64 7 574 8030 Email: sales@dohertydirect.net www.dohertydirect.net

#### Italia:

Hammer S.r.l.

Via Oleifici dell' Italia Meridionale, lotto G1 IT-70056 Molfetta BA Tel.: +39 080 337 5317 Email: info@hammereurope.com

www.hammereurope.com

#### **United Kingdom:** Prolec

25 Benson Road, Nuffield Industrial Estate Poole, BH17 0GB Tel.: +44 1202 441 000 Email: enquiries@prolec.co.uk prolec.co.uk

