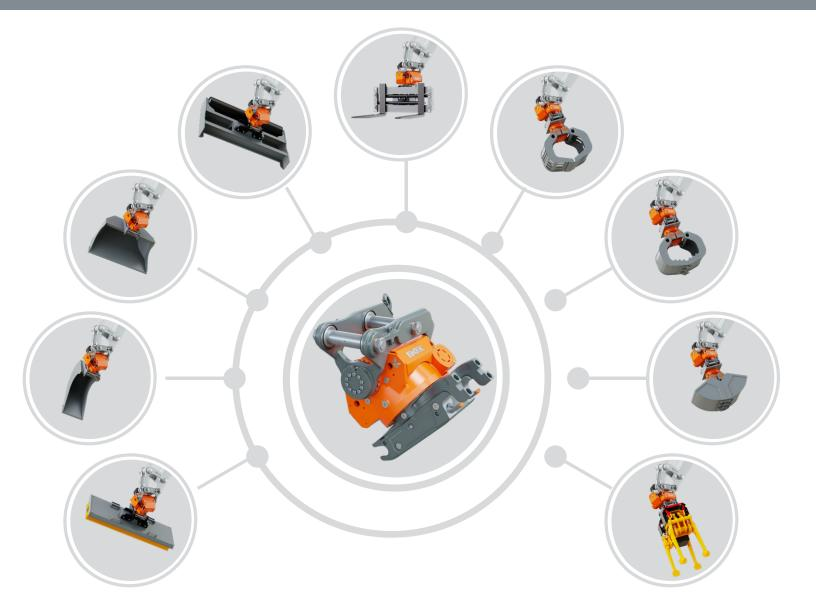




NOX Tiltrotators and Accessories



NOX Tiltrotators



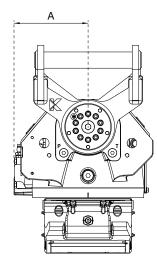
Four Facts about the use of Tiltrotators:

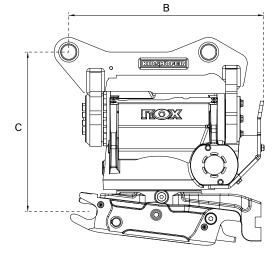
PRODUCTIVITY AND PROFITABILITY: Manage the same amount of work in less time.

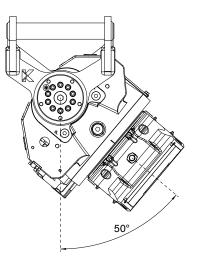
SAFETY: The NOX Tiltrotator complies with all current safety regulations and helps the operator and surrounding workforce to achieve an accident-free environment.

VERSATILTY AND FLEXIBILITY: Increase the use of your machine dramatically and accept more jobs. Especially in conjunction with the NOX.

READY FOR THE FUTURE: The NOX tiltrotator comes GPS-ready with its very modern NOXProp+ Control System. The most common 3D Machine Control Systems can be implemented. Even retroactively.









With our NOX Tiltrotator, your attachments can be rotated by 360° continuously and tilted by up to 50° to both sides.

Therefore, the efficiency of your machine will be increased dramatically as time and resources will be saved.











	TR045NOX	TR07NOX	TR11NOX	TR14NOX	Т
Operating weight	2.5 - 4.5 / 5,500 - 9,900	4 - 7 / 8,800 - 15,400	6 - 11 / 13,200 - 24,200	10 - 14 / 22,000 - 30,800	14 - 19 /
Weight* (from)	150 / 330	200 / 440	320 / 704	485 / 1,067	58
Width A* (from)	190 / 7.4	205 / 8.1	215 / 8.5	240 / 9.5	2
Length B* (from)	435 / 17.1	460 / 18.1	580 / 22.8	610 / 24.0	6
Height C* (from)	380 / 14.9	420 / 16.5	475 / 18.7	565 / 22.2	5
Recomm. bucket width max.	1,100 / 43.3	1,200 / 47.2	1,300 / 51.2	1,600 / 63.0	1,7
Breakout force max. (ISO)	40 / 8,800	50 / 11,000	75 / 16,500	110 / 24,200	15
Breakout torque max.	29 / 21,388	40 / 29,500	79 / 58,263	145 / 106,938	20
Tilt angle	2 x 45°	2 x 50°	2 x 50°	2 x 50°	
Tilt torque (constant)	6.5 / 4,794	11 / 8,113	16 / 11,800	31 / 22,863	40.
Rotation speed	8.5 per min	8.5 per min	8.5 per min	8.5 per min	8.
Rotation torque	3,800 / 2,803	4,700 / 3,466	7,500 / 5,531	11,000 / 8,113	12,0
Hydraulic pressure max.	21 / 3,045	25 / 3,625	27 / 3,920	30 / 4,350	3
Recomm. pump capacity CSP	30-80 / 7.9-21.1	30-80 / 7.9-21.1	40-100 / 10.6-26.4	80-160 / 21.1-43.3	100-18
Recomm. pump capacity DF04/06/10	15/32 / 3.9/8.5	15/32 / 3.9/8.5	21/40 / 5.6/10.5	40/45 / 10.5/11.9	60/50
Electric swivel	-	optional	optional	optional	

*Specifications depend on the machine configuration (upper bracket and lower quick coupler)



2 YEARS WARRANTY NOX TILTROTATORS

It is our goal that you can always rely on your attachment and make you feel confident of its quality and longevity. KINSHOFER stands for attachments of highest quality. All our employees and our quality management are commited to this quality every day. We are confident of the quality level we provide and therefore grant a 2-year-standard-warranty. Enjoy working with them and experience and create quality.

TR19NOX

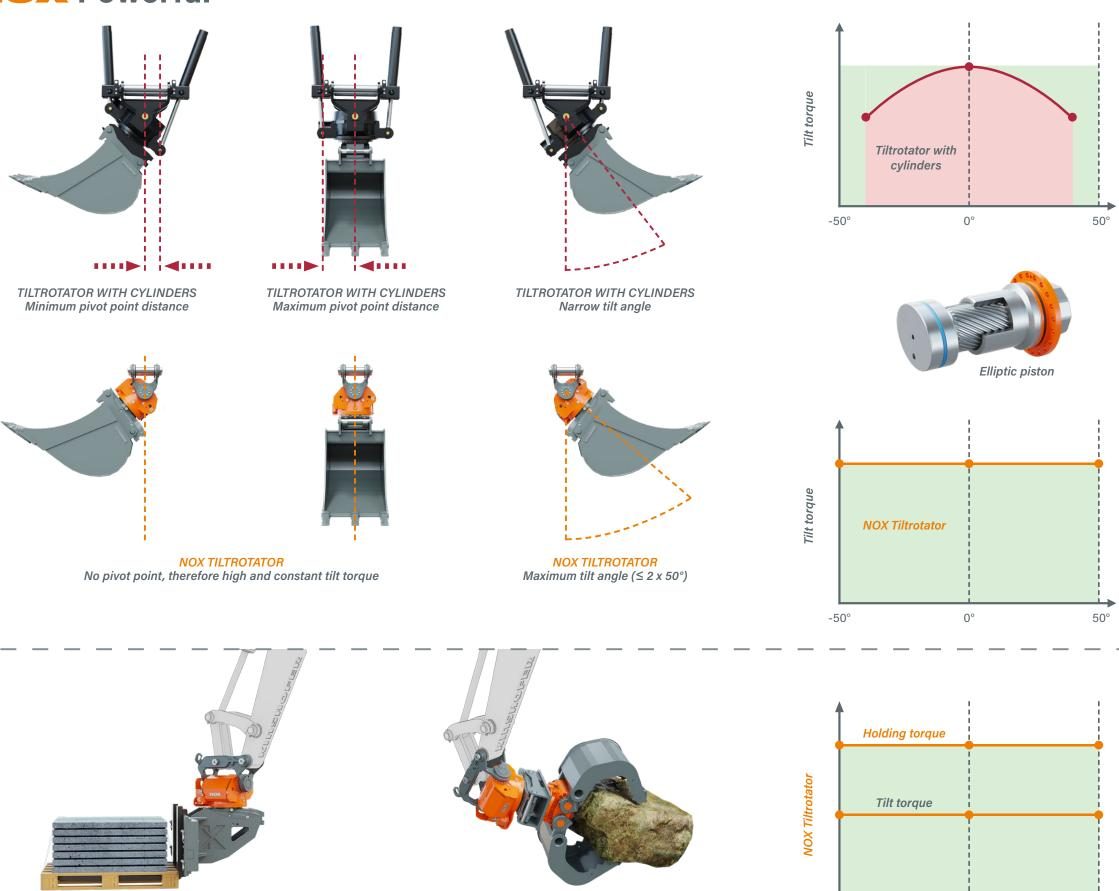
/ 30,800 - 41,800
580 / 1,267
230 / 9.1
645 / 25.4
580 / 22.8
,700 / 66.9
50 / 33,000
00 / 147,500
2 x 50°
0.5 / 29,869
3.5 per min
,000 / 8,850
30 / 4,350
80 / 26.4-47.6
50 / 16.0/13.0
optional



TR25NOX

41,800	19 - 25 / 41,800 - 55,000
	860 / 1,892
	260 / 10.3
	845 / 33.3
	650 / 25.6
	2,000 / 78.7
)	170 / 37,400
C	250 / 184,375
	2 x 50°
9	51.7 / 38,129
	8.5 per min
0	15,000 / 11,063
	30 / 4,350
47.6	120-200 / 31.7-52.8
3.0	70/70 / 18.5/18.5
	optional

NOX Powerful



NOX TILTROTATOR Pilot check valve ensures a high holding torque

NOX *Tilt torque*

The cylinderless, extremely flat drive provides for a very low height as well as a narrow width. An elliptic piston generates a high and constant tilt torque thanks to its single gearing. The robust cast housing features a high stability due to a special material alloy, guaranteeing a long life even under the toughest conditions. The extremely rugged and strong drive for difficult tasks has a proper greasing and is thus low-maintenance.

NOX Tilt angle

360° continuous rotation and up to 2 x 50° tilt angle turn your machine into a multifunctional allrounder, increasing the flexibility and efficiency of all your attachments.

NOX Holding torque

0°

50°

-50°

The NOX Tiltrotators are equipped with counter-balance valves, providing firm load holding in the desired position.

NOX Tiltrotator

SYSTEM:

UPPER BRACKET & LOWER QUICK COUPLER

The Tiltrotator can be mounted directly to the excavator arm (direct mount) or it can be "Sandwich" mounted to the excavator by a quick coupler. Preferably, the excavator coupler is the same as the lower quick coupler on the NOX Tiltrotator, but it is not necessarily required. The Tiltrotator can thus be uncoupled and coupled again in no time. The lower quick coupler allows for a safe and fast exchange between attachments.

DESIGN:

SELF-CONTAINED UNIT The compact design with its fully integrated tilt and rotation unit provides highest safety against damage. There are no protruding cylinders or piston rods that can be damaged, increasing the reliability of the NOX. In addition, the low design maintains higher breakout forces of the machine.



SET-UP:

COMPACT DESIGN

The cylinderless, extremly low and narrow built drive unit allows for very narrow bucket width, that are usually not wider than the excavator boom. Therefore, digging down in deep trenches becomes possible and very easy.

SAFETY:

SAFE WORKING AREA

The increased working radius reduces the need for repositioning your excavator to a minimum. Manual works such as manual digging in the danger zone by a co-worker are not necessary, as these works can be managed from the excavator cabin with the NOX Tiltrotator. The S-Lock quick coupler with front-lock prevents the attachments from falling down unintendedly.



WORM DRIVE

The oversized worm gear absorbs shock loads with ease. The compact diameter and yet high torque ensures a very slim design, hence keeps the overall width of the NOX extremely small.



HOUSING

The robust cast housing features a high stability due to a special material alloy, guaranteeing a long life even under the toughest conditions. The integrated motor cover protects the hydraulic motor of the worm drive from damage from below. The quality of our precision components is ensured by 3D coordinate measuring machines with tactile and optical measuring sensors.





HIGH-FLOW SWIVEL

The optional high-flow swivel provides industry leading flows for attachments that require more flow to operate properly. As an option, an electric rotary unit for quick coupler sensors and attachments with switch valve (mainly in railway construction) can be used.

INTEGRATED GRIPPER TRG

With the integrated gripper you get an additional attachment for handling poles, tubes and curb stones. The gripper is integrated at the lower quick coupler and does not affect the height or the attachment cross-movement.

Gripper module also available as attachment version F-H with different adapter systems.



RAILROAD GRIPPER RR-TRG

The RR-TRG gripper has been designed espacially for heavy duty tasks, such as gripping railroad sleepers or rails. The extremely strong gripper module has been constructed for efficient gripping at a 40° angle. The gripper unit can be removed





FLEXIBLE OPERATION

Fast and uncomplicated response to requirements to be more competitive.

HIGHER SAFETY

Manual works within the danger area are reduced to a minimum.

LESS WEAR

The compact and extremely robust design without hydraulic cylinders lowers the risk of damages.

HIGHER EFFICIENCY

Working more efficiently saves consumables and labor costs and reduces the required working times. The tasks can thus be finished faster and the wear is kept to a minimum.

Optional accessories



The RR-TRG gripper is only available for TR19NOX and TR25NOX.



MOUNTING TO EXCAVATOR ARM

When mounting the NOX Tiltrotator directly to the excavator dipper, the tiltrotator can use its maximum force. The "Sandwich" mounted Tiltrotator features a quick coupling adapter at the top to accept pick up by the machine coupler.

DIRECT MOUNT

> Lower height > Higher force transmission



"SANDWICH"-STYLE MOUNT

> Can be used with different excavators of the same class

> Can be uncoupled to use attachments that do not require a Tiltrotator

QUICK CHANGE ADAPTATIONS:

COMPATIBLE ADAPTATIONS FOR YOUR REQUIREMENTS All attachments can be supplied with the compatible L-Lock, S-Lock or D-Lock adaptors. To ensure compatibility with your existing systems, Kinshofer also offers adaptations for all common quick change systems.



FULLY HYDRAULIC QUICK COUPLER SYSTEM





SYSTEM LIEBHERR & SYSTEM LIEBHERR + LIKUFIX



SYSTEM OILQUICK

HYDRAULIC QUICK COUPLER SYSTEM





SYSTEM L-LOCK



SYSTEM D-LOCK



SYSTEM OILOUICK



SYSTEM VERACHTERT





SYSTEM LIEBHERR

MECHANIC QUICK COUPLER SYSTEM



SYSTEM S-LOCK

SYSTEM OILOUICK



SYSTEM L-LOCK





SYSTEM LIEBHERR





Functional exchange, depending on demands!

As a global company we know that customers of different regions become familiar with certain styles and characteristics of products, including quick couplers.

We constantly improve our designs for higher productivity and greater safety and we also understand that require a compatible coupler solution to keep on usig them. We are generally differentiating between three different quick coupler

FULLY HYDRAULIC QUICK COUPLERS

Fully hydraulic quick couplers connect the worktool mechanically as well as hydraulically without leaving the cabin. No need to connect hoses anymore.

HYDRAULIC QUICK COUPLERS

The hydraulic quick coupler allows for an efficient and safe mounting of the attachment without leaving the cabin. The spring-pretensioned locking pins provide for a force-fit connection without play. Besides the special spring-locking system, the carrier pin (system S-Lock) is also secured mechanically. The attachment cannot get loose.

MECHANIC QUICK COUPLERS

An automatic spring-locking system facilitates the coupling of the tool. By simply turning a socket, the coupler is opened or closed for the tool exchange. This provides a high functional safety; the spring loaded system is over-center locking. Besides the special spring-locking system, the carrier pin is also secured



NOXProp+ & NOXProp

CSP - CONTROL SYSTEM

Although this control system only requires one hydraulic function from the excavator, all Tiltrotator functions can be used at the same time. Also functions like steering/driving control, boom swing and dozer blade etc. can be controlled optionally. All functions are controlled proportionally and a separate control system is installed at the excavator. The joysticks of the machine will be replaced by new joysticks provided by KINSHOFER.

KEY FEATURES NOXProp+

- ▷ Optimal NOX performance thanks to perfectly adjusted control
- Bright and high-definition touchscreen ⊳
- Autocalibration \triangleright
- Position indicator at the display
- ▶ 4 different user profiles with up to 10 tool profiles (more flexibility)
- ▷ CAN Bus system
- \triangleright All main settings can be adjusted directly on the touchscreen, no laptop/smartphone necessarv
- ⊳ Direct mode: When the NOX is disconnected, it is possible to control the original AUX lines in both directions
- Connectivity (WiFi, LTE, GPS, Bluetooth) ⊳
- Easy installation ⊳
- Integration with 2D/3D excavation system NOXGeo \triangleright
- ▷ BIM-ready

TOUCHSCREEN:

ERGONOMIC CONTROL UNIT

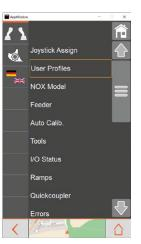
- ▷ Highly bright display legible even at direct sunlight
- ▷ Easy switch between different profiles
- ▷ Locking/unlocking of quick coupler
- ▷ Sensor control of the quick coupler
- ▷ Tool profile settings
- ► Adjustment of single function speed
- ▷ Reliable ram mount



Home display attachment & quick coupler



Geometry overview of attachment and interface to 2D/3D systems



Easy and logical menu navigation



KINSHOFER

NOXProp+

TOUCHSCREEN

Individual function configuration of joystick buttons

MACHINE REQUIREMENTS

CSP - NOXProp+ & NOXProp

- ▷ Single-acting hydraulic circuit (hammer line)
- Pressure line
- Tank line (free return directly to tank)



NOXProp CONTROL UNIT

KEY FEATURES NOXProp

- ▶ All functions can be controlled proportionally
- ▶ All parameters can be adjusted individually with laptop
- 4 different user profiles with up to 10 tool profiles (more flexibility)
- ▷ Direct mode: When the NOX is disconnected, it is possible to control the original AUX lines in both directions.



FRONT





STANDARD-JOYSTICK BACK

NOXProp+ Control system

The NOXProp+ control system provides more safety and precision. NOX Tiltrotator, guick coupler and attached tools are controlled effectively and conveniently with ergonomic joysticks by the smart NOXProp+. Easily retrofittable for each excavator. Features are the individual function setting and the easy menu navigation thanks to the corresponding touchscreen. Integrated GPS, LTE, Bluetooth and WiFi link your machine with the digital workplace.



BG-MODULE CONNECTOR

Joysticks

The L8 is the multifunctional ergonomic joystick grip that has set a new standard with its innovative, functional design. You can control two roller functions simultaneously with your thumb and index finger. Up to three rollers can be installed, two for the thumb and one for the index finger.

On the grip there is room for up to nine buttons, meaning that most functions can be gathered in a small area.

(Joysticks must be replaced when CSP - NOXProp+ or NOXProp is installed.)

OPTIONALLY EXTENDABLE:



JOYSTICK OPTION



ADDITIONAL PROP JOYSTICK OPTION



ADDITIONAL PROP & F-N-R JOYSTICK OPTION



DF04

CONTROL SYSTEM

The DF04 control system requires 2 double-acting hydraulic circuits. Only two functions, e.g. rotation and tilting, can be realized simultaneously. In order to control the attachment or the quick coupler, one of the two hydraulic circuits is separated by a switch valve, installed on the NOX Tiltrotator. Therefore, up to two extra functions, e.g. quick coupler, can be realized.

MACHINE REOUIREMENTS FOR DF04

DF04 CONTROL UNIT

- ▶ Hydraulic rotation circuit to control the NOX rotation
- ⊳ Hydraulic circuit with high flow controls tilt, additional functions and auick coupler
- > Control system for switch between tilt, additional functions and quick coupler
- One free ON/OFF button at existing joysticks to control the switch ⊳ between the different functions

DF06

CONTROL SYSTEM

The DF06 control system requires 2 double-acting hydraulic circuits for the rotation and tilt movement of the NOX Tiltrotator. For the use of a hydraulic quick coupler, an additional circuit is required. The tilt function can be switched by pressing a button on the joystick to the extra function controlling e.g. the opening and closing of a grab.

MACHINE REOUIREMENTS FOR DF06

- ▶ Hydraulic rotation circuit to control the NOX rotation
- ⊳ Hydraulic circuit with high flow controls tilt and extra function, e.g. grab
- ⊳ Control system to switch between tilt and extra function
- One free ON/OFF button at existing joysticks to control ⊳ the switch between tilt and extra function
- ⊳ Original joysticks remain
- No additional control required all hydraulic circuits on the ⊳ excavator
- Each function needs a double-acting hydraulic circuit ⊳

DF10

DIRECT FEED SYSTEM

The DF10 control system requires at least 2 double-acting hydraulic circuits for the rotation and tilt movement of the NOX Tiltrotator. Including the lines of the quick coupler function, two other hydraulic circuits, e.g. open/close grab and open/close intergrated gripper, can be connected to the NOX Tiltrotator. Furthermore, an additional drain line can be installed.

MACHINE REQUIREMENTS FOR DF10

- For complete control of the NOX, 4 double-acting hydraulic circuits are required: rotation, tilt, extra function 1 and extra function 2 (gripper), one quick coupler circuit
- Special solution: division of one hydraulic circuit with a switch valve, so two different functions can be controlled by one control circuit. The switch valve has to be installed at an adequate place at the carrier machine or the NOX
- ▷ No additional control required all hydraulic circuits on the excavator
- Original joysticks remain ⊳
- No valves or cables on the NOX required \triangleright
- Each function needs a double-acting hydraulic circuit ⊳
- Minimal configuration: 2 hydraulic circuits (tilt and ⊳ rotation) when mechanical quick coupler and no hydraulic attachment

	NOXProp+	DF04	DF06	DF10
NOXGeo (GPS-ready)	\bigcirc	•	۲	$\overline{\bullet}$
Autocalibration	\bigcirc	$\overline{\bigcirc}$	$\overline{\bigcirc}$	$\overline{\bigcirc}$
Angle position indication	\bigcirc	$\overline{\bigcirc}$	$\overline{\bigcirc}$	$\overline{\bigcirc}$
Individual operator settings	\bigcirc	$\overline{\bigcirc}$	$\overline{\bigcirc}$	$\overline{\bigcirc}$
Individual speed setting	\bigcirc	\ominus	\ominus	$\overline{\bigcirc}$
Touchscreen in cabin	\bigcirc	$\overline{\bigcirc}$	$\overline{\bigcirc}$	$\overline{\bigcirc}$
Trouble shooting on display	\bigcirc	\ominus	$\overline{\bigcirc}$	$\overline{\bigcirc}$
Connectivity tools (Bluetooth, LTE, WiFi)	\bigcirc	$\overline{\bigcirc}$	$\overline{\bigcirc}$	$\overline{\bigcirc}$
Fully proportional control	\bigcirc	depending on machine	depending on machine	depending on machine
Changing roller position	\bigcirc	$\overline{\bigcirc}$	$\overline{\bigcirc}$	$\overline{\bigcirc}$
Individual tool settings	\bigcirc	Θ	\ominus	$\overline{\bigcirc}$
Tilt, rotation & extra in same movement	\bigcirc	$\overline{\bigcirc}$	\ominus	depending on machine
High flow attachment	۲	\ominus	\ominus	۲
Quick coupler safety sensors	۲	$\overline{\bigcirc}$	\ominus	$\overline{\bigcirc}$
Quick coupler control	\bigcirc	Θ	$\overline{\bigcirc}$	$\overline{\bigcirc}$
Driving/steering function	۲	$\overline{\bigcirc}$	$\overline{\bigcirc}$	$\overline{\bigcirc}$
Fleet management	۲	۲	۲	۲
Machine assistance systems	۲	\ominus	$\overline{\bigcirc}$	$\overline{\bigcirc}$





HYDRAULIC LINES

HYDRAULIC LINES

Standard \checkmark

Optional

DF04, DF06 & DF10 Control systems

Always the right control system depending on the machine's hydraulic configuration

The table provides a guick overview on the different functions and for which control system they are available. Short summary on machine requirements:

CSP: NOXProp+ Hammer/shear circuit

DF04 2 x proportional double-acting circuits

<u>DF06</u> 2 x proportional double-acting circuits (tilt and rotation) 1 x hydraulic quick coupler circuit

<u>DF10</u>

2 x proportional double-acting circuits (tilt and rotation) 1 x hydraulic quick coupler circuit 1 x double-acting high pressure circuit (compactor) 1 x double-acting low pressure circuit (gripper)



NOXGeo

SENSOR TECHNOLOGY

With the NOXGeo, sensors send position data to the digital control at the NOXprop+ touchscreen in the driver's cabin. Thereby, the attachments are connected to the digital technology of the excavator/machine control. The NOXGeo system also allows the functionality to interface with 2D/3D systems of all common manufacturers thanks to the open system.



TILT SENSOR TILT MOVEMENT



The exact position of the tiltrotator's tilt movement and the attachment is transferred directly to the control display in the driver's cabin by means of the tilt sensor.

GPS

INTEGRATION OF 2D/3D SYSTEMS

It is possible to integrate various makes of GPS into the NOX control system. Thanks to the GPS you can use the excavator to collect and define points. Connect the computer of the machine via the integrated GSM-modem to get fast support and transfer data. With our 3D-system you can take the last step towards machine control.





SYSTEM:

SMARTTAG

The SmartTag is a microcontrol-based tool with a communication functionality via mobile radio and an internal storage to locally back up operating information, error information, etc. The unit only measures 15 cm, it is waterproof, shock resistant, thermo-stable from -25 up to 80 °C, shockproof and has an internal energy supply for approx. 2 years.



NETWORKING:

DATA EXCHANGE

The tool management system consists of a SmartTag at the attachment as well as its interconnection with the terminal and/or cloud. The SmartTag measures vibrations and positions of the attachment. This information is directly transferred to the cloud via LTE and is thus independent from the machine. From there, the data can be read with every terminal device. The way, frequency and send release of the data exchange can be set individually.

SMARTTAG FUNCTIONS

GPS-TRACKING

ROTATION SENSOR

ROTATION MOVEMENT

The function GPS-tracking is used to detect the location of an attachment by entitled persons.

The KINSHOFER rotation sensor shows the exact position of the

is transferred directly to the control display in the driver's cabin.

tiltrotator and the attachment during rotation. The determined data

DIGITAL TYPE PLATE

The digital type plate provides the identical data as does the mechanical type plate like serial number, name and weight, as well as operating pressure.

PREVENTIVE MAINTENANCE

This function is used for issuing a service recommendation in which a preventive service for the respective attachment will be recommended in order to prevent downtimes.

FLEET MANAGEMENT CONNECTION

ACCELERATION MEASUREMENT

This function of the three-axle acceleration sensors is the detection of the attachment's position as well as of shock values.

BLUETOOTH-CONNECTIVITY for tool recognition.

THEFT PROTECTION This function shall be used to find an attachment by locating.

WORKING HOURS Especially important for rental companies - working hours can be recorded and reported.

NOXGeo Sensor technology

By means of the sensors, the manual staking out of the work area by a person is reduced, as the precise dimensioning is shown on the display in the driver's cabin. The controlled and exact excavation of the required amount results in large time savings and reduced fuel consumption. Furthermore, the attachments and the carrier wear less.

KINSHOFER equips the NOX Tiltrotator with the rotation sensor, the tilt sensor comes from the 2D/3D system provider. In combination with certain excavator systems and makes, the NOXGeo system allows for an auto-turning function.

SmartTag Tooltracker

The SmartTag and the cloud-based tool management support the driver and operator with the efficient choice and detection of suitable tools for each special task. Operators have their complete fleet under control and thus avoid downtimes and maximize their tool workload.

The SmartTag combines two up to now separated functions in one sensor: tool detection and tracking. As digital type plate, the tool tracker files information on geometries, name, manufacturer, year, ID and operation (e.g. required operating pressure of attachment). At the same time, it gathers, analyzes and detects operating hours, cycles and work processes. Thansk to GPS position and timestamp, you receive data like when and where an attachment had been put down and how it had been used.

NOX Attachments

LANDSCAPING

The NOX Tiltrotator provides a third dimension, resulting in a reduced need to reposition your carrier machine. Ground damages and subsequent recultivation works are minimized. When laying out a

time.



garden or protecting slopes from erosion, the functionality of the NOX strongly shortens the construction

GENERAL CONSTRUCTION

Excavation or filling works can be realized precisely thanks to the NOX Tiltrotator with its tilt and turn function. The work can be done within the reach of the excavator arm without repositioning the



carrier machine in a faster and more profitable way. The working safety on site is also increased when handling construction material.

RAIL CONSTRUCTION

Thanks to the NOX Tiltrotator, a lot of works that are difficult or impossible in rail construction due to the limited lateral mobility of the carrier machine can be realized. Works under already existing rails or at slopes as well as the exact positioning of sleepers are possible

Working in sewer systems is characterized by little space and narrow

areas. With a NOX Tiltrotator you can easily dig around gully wells or

excavate from the required angle without repositioning the excavator.

without repositioning the excavator thanks to the tilt and turn function.

SEWAGE WORKS

The endless rotation and the tilt angle

to both sides allows for the exact

positioning of the attachment.



ROAD CONSTRUCTION

When constructing roads, time is a crucial factor, but also precision and safety when e.g. levelling grounds, working at embankments or excavating soil. Thanks to the tilt and turn function of the



NOX Tiltrotator, all works can be managed safely from the driver's cabin and less manpower is required in the danger area.



CABLE DUCT WORKS

The NOX Tiltrotator enables precise working under, in between or close to already existing cables. By tilting and turning the attachment in the required position, you can reduce manual cable duct works.



When maintaining existing cable ducts or installing new ones, works can be realized much more effectively and after all more safely.

MATERIAL HANDLING

Precise handling of e.g. palletized curbstones is no problem with the NOX Tiltrotator. The high and constant holding torque allows for a safe holding of loads. When operating in narrow areas, loads can be held e.g. around scaffolding or lifted

over a fence.




DEMOLITION

The immediate separation of debris at the demolition site saves a lot of time and recycling costs. Some building materials have to be disposed separately and with the NOX Tiltrotator you can separate those precisely from the other

materials. After loading the material, the construction site can be cleared with e.g. a brush mounted to the NOX.

NOX Large variety of KINSHOFER attachments




4-Grip

Easy mounting - easy handling of your tasks: that is our new 4-Grip for our demolition and sorting grabs of the D-series up to 9t operating weight as well as our multi purpose grabs of the A-series up to 9t. The device is easily bolt onto the shells and you can grab concrete units, curbstones etc. smoothly.

Thanks to its special kinematics you can grab items not only when closing the shells but also when opening. Shaft rings can be loaded and unloaded fast and easy without damaging them!

- Economic solution, as it is only an accessory that increases the flexibility of your attachment
- ▷ Robust design
- Plastic compression rolls avoid damage of the material to be gripped
- > Fast and easy mounting and removal on site
- > Low additional weight: only 28 kg in total
- ▶ High load capacity of max. 900 kg (depending on model)



TR045NOX

Attachments for Tiltrotators

Attachments for Tiltrotators

Tiltrotator TR045NOX								
Туре	Breakout force max. (ISO)	Tilt angle	Tilt torque	Rotation torque	Weight	Operating weight		
	(kN/lbf)	(°)	(kNm / ft. lbs)	(kNm / ft.lbs)	(from kg / lbs)	(t / lbs)		
TR045NOX	40 / 8,800	2 x 45°	6.5 / 4,794 constant	3.8 / 2,803	150 / 330	2.5 - 4.5 / 5,500 - 9,900		

Standard package: TR045NOX, upper bracket direct mount, quick coupler system S-Lock, NOX-Control NOXProp+

Other adapter, quick coupler & control systems on request.

Gripper module

Туре	Opening	Closing	Load	Weight
	(mm/in)	force (kNm / ft. lbs)	capacity (kg/lbs)	(from kg / lbs)
F07H	424 / 16.7	7.5 / 1,650	300 / 660	77 / 169.4

Package consists of: gripper with integrated adapter

Other adapter systems on request.

Profile buckets				
Туре	Bucket types	Width	Volume	Weight
		(mm/in)	(liter/c.y.)	(kg/lbs)
SKK4-60	trench bucket	300 / 12	60 / 0.078	50 / 110
SKD4-80	digging bucket	450 / 18	80 / 0.105	65 / 143
SKD4-115	digging bucket	600 / 24	115 / 0.150	80 / 176
SKP2-110	grading bucket	1,000 / 42	110 / 0.144	75 / 165

Package consists of: grading bucket / cable bucket, adapter system S-Lock (S40)

Other bucket types, widths or volumes on request.

Fork tines					
Туре	Tine adjustment	Load capacity max.	Width	Weight	Operating weight
		(kg/lbs)	(mm/in)	(kg/lbs)	(t/lbs)
GAF6	mechanical	1,900 / 4,180	1,000 / 39.4	140 / 308	3 - 6 / 6,600 - 13,200
GAH6	hydraulically	1,900 / 4,180	1,000 / 39.4	160 / 352	3 - 6 / 6,600 - 13,200

Package consists of: fork tines, frame with adapter system S-Lock (S40)

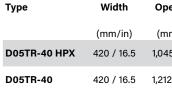
Other adapter systems on request.

Version: 2024-V1



SKD





Available as an option: 4-Grip

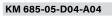
Other adapter systems on request.

Multi purpose grabs with <i>HPXdrive</i> or hydraulic cylinder								
Туре	Width (mm/in)	Opening (mm/in)	Volume	Weight (kg/lbs)	Operating weight (t/lbs)	Load capacity form locking (kq/lbs)	Closing force (kN/lbf)	
AASTR AA URY	、 · <i>,</i>	(· · /		(0)	3 - 6 /		. ,	
A05TR-40 HPX	386 / 15.2	1,043 / 41.1	70 / 0.09	225 / 495	6,600 - 13,200	1,500 / 3,300	18 / 3,960	
A05TR-40	386 / 15.2	1,233 / 48.5	70 / 0.09	165 / 363	3 - 6 / 6,600 - 13,200	1,500 / 3,300	21 / 4,620	
Package consists	s of: multi pur	oose grab, hydr	aulic block fo	r HPX, adapter	system S-Lock (S4	40)		

Available as an option: 4-Grip

Other adapter systems on request.





Compactor wheel

Туре

4-Grip

Туре

KRC1-400

Package consists of: compactor wheel Optional adapter systems and other widths on request.



SKK





We reserve the right to amend specifications without prior notice! • www.kinshofer.com



We reserve the right to amend specifications without prior notice! • www.kinshofer.com

TR045NOX

Demolition and sorting grabs with <i>HPX drive</i> or hydraulic cylinder								
Туре	Width	Opening	Volume	Weight	Operating weight	Load capacity form locking	Closing force	
	(mm/in)	(mm/in)	(liter/c.y.)	(kg/lbs)	(t/lbs)	(kg/lbs)	(kN/lbf)	
D05TR-40 HPX	420 / 16.5	1,045 / 41.1	75 / 0.1	240 / 528	3 - 6 / 6,600 - 13,200	1,500 / 3,300	18 / 3,960	
D05TR-40	420 / 16.5	1,212 / 47.7	60 / 0.08	160 / 352	3 - 6 / 6,600 - 13,200	1,500 / 3,300	21.5 / 4,730	
	• • • • • • •					1 (0.10)		

Package consists of: demolition and sorting grab, hydraulic block for HPX, adapter system S-Lock (S40)

For grab types	Load capacity	Weight	Operating weight
	(kg/lbs)	(kg/lbs)	(t/lbs)
D05TR / A05TR	600 / 1,320	24 / 52.8	<6 / <13,200
Diameter compactor wheel	Width compactor wheel	Weight	Operating weight
		Weight (kg/lbs)	weight (t/lbs)
compactor wheel	compactor wheel	•	weight

Note: Other attachments and adapters from other manufacturers on request

TR07NOX

Attachments for Tiltrotators

SK

Attachments for Tiltrotators

Туре	Width	Opening	Volume	Weight	Operating weight	Load capacity form locking	Closing force
	(mm/in)	(mm/in)	(liter/c.y.)	(kg/lbs)	(t/lbs)	(kg/lbs)	(kN/lbf
D07TR-45 HPX	470 / 18.5	1,350 / 53.1	150 / 0.2	310 / 682	5 - 8 / 11,000 - 17,600	2,000 / 4,400	18 / 3,96
D07TR-45	470 / 18.5	1,345 / 53	90 / 0.12	180 / 396	5 - 8 / 11,000 - 17,600	2,000 / 4,400	21 / 4,62

Package consists of: demolition and sorting grab, hydraulic block for HPX, adapter system S-Lock (S45) Available as an option: 4-Grip

Other adapter systems on request.

Multi purpose grabs with <i>HPXdrive</i> or hydraulic cylinder								
Туре	Width (mm/in)	Opening (mm/in)	Volume	Weight (kg/lbs)	Operating weight (t/lbs)	Load capacity form locking (kg/lbs)	Closing force (kN/lbf)	
A07TR-45 HPX	450 / 17.2	1,344 / 52.9	145 / 0.19	305 / 671	5 - 8 / 11,000 - 17,600	2,000 / 4,400	18 / 3,960	
A07TR-45	450 / 17.2	1,340 / 52.8	100 / 0.12	225 / 495	5 - 8 / 11,000 - 17,600	2,000 / 4,400	21 / 4,620	
Package consists of: multi purpose grab, hydraulic block for HPX, adapter system S-Lock (S45)								

Available as an option: 4-Grip

Other adapter systems on request.

Clamshell buckets with HPXdrive								
Туре	Width	Opening	Volume	Weight	Operating weight	Load capacity	Closing force	
	(mm/in)	(mm/in)	(liter/c.y.)	(kg/lbs)	(t/lbs)	(kg/lbs)	(kN/lbf)	
C07TR-40 HPX	400 / 15.8	1,110 / 43.7	115 / 0.15	295 / 649	3 - 7 / 6,600 - 15,400	3,000 / 6,600	22 / 4,840	
C07TR-50 HPX	500 / 19.7	1,110 / 43.7	140 / 0.18	310 / 682	3 - 7 / 6,600 - 15,400	3,000 / 6,600	22 / 4,840	
C07TR-60 HPX	600 / 23.6	1,110 / 43.7	170 / 0.22	325 / 715	3 - 7 / 6,600 - 15,400	3,000 / 6,600	22 / 4,840	
Package consists of: clamshell bucket, hydraulic block for HPX, adapter system S-Lock (S45)								

Other adapter systems on request.

4-Grip				
Туре	For grab types	Load capacity	Weight	Operating weight
		(kg/lbs)	(kg/lbs)	(t/lbs)
KM 685-05-D06/09-A06/09	D07TR & A07TR	600 / 1,320	28 / 61.6	<11 / <24,200
Compactor wheel				
Туре	Diameter compactor wheel	Width compactor wheel	Weight	Operating weight
	(mm/in)	(mm/in)	(kg/lbs)	(t/lbs)
KRC2-500	600 / 26.6	500 / 19.7	330 / 726	4 - 8 / 8,800 - 17,600

KM 685-05-D06/09-A06/09

Compactor wheel	

Package consists of: compactor wheel

Optional adapter systems and other widths on request.

Tiltrotator TR07NOX								
Туре	Breakout force max. (ISO)	Tilt angle	Tilt torque	Rotation torque	Weight	Operating weight		
	(kN/lbf)	(°)	(kNm / ft. lbs)	(kNm / ft.lbs)	(from kg / lbs)	(t / lbs)		
TR07NOX	50 / 11,000	2 x 50°	11 / 8,113 constant	4.7 / 3,466	200 / 440	4 - 7 / 8,800 - 15,400		

Standardpackage: TR07NOX, upper bracket direct mount, quick coupler system S-Lock, NOX-Control NOXProp+

Other adapter, quick coupler & control systems on request.

Gripper module

Туре	Opening	Closing force	Load capacity	Weight	
	(mm/in)	(kN/lbf)	(kg/lbs)	(from kg/lbs)	
TRG07	424 / 16.7	7.5 / 1,650	300 / 660	40 / 88	
F07H	424 / 16.7	7.5 / 1,650	300 / 660	77 / 169	

Package consists of: gripper / gripper with integrated adapter

Other adapter systems on request.

Profile buckets

Туре	Bucket types	Width	Volume	Weight
		(mm/in)	(liter/c.y.)	(kg/lbs)
SKK6-160	trench bucket	300 / 12	160 / 0.209	75 / 165
SKD6-175	digging bucket	450 / 18	175 / 0.229	95 / 210
SKD6-230	digging bucket	600 / 24	230 / 0.301	120 / 265
SKD6-340	digging bucket	900 / 36	340 / 0.445	175 / 386
SKP6-240	grading bucket	1,200 / 48	240 / 0.314	130 / 287

Package consists of: grading bucket / cable bucket, adapter system S-Lock (S40)

Other bucket types, widths or volumes on request.

Levelling bars with roller

Туре	Width (mm/in)	Weight (kg/lbs)	Operating weight (t/lbs)
AVB 8-1800	1,800 / 70.9	200 / 440	<8 / <17,600
AVB 8-2100	2,100 / 82.7	300 / 660	<8 / <17,600
AVB 8-2200	2,200 / 86.6	420 / 924	<8 / <17,600

Package consists of: levelling bar with roller, adapter system S-Lock (S45)

Other adapter systems on request.

Fork tines					
Туре	Tine adjustment	Load capacity max.	Width	Weight	Operating weight
		(kg/lbs)	(mm/in)	(kg/lbs)	(t/lbs)
GAF6	mechanical	1,900 / 4,180	1,000 / 39.4	140 / 308	3 - 6 / 6,600 - 13,200
GAH6	hydraulically	1,900 / 4,180	1,000 / 39.4	160 / 352	3 - 6 / 6,600 - 13,200
GAF8	mechanical	1,900 / 4,180	1,200 / 47.3	190 / 418	6 - 8 / 13,200 - 17,600
GAH8	hydraulically	1,900 / 4,180	1,200 / 47.3	210 / 462	6 - 8 / 13,200 - 17,600

Package consists of: fork tines, frame with adapter system S-Lock (S45)

Other adapter systems on request.

Cone crusher bucket

Туре	Rotation torque (Nm/ft, lbs)	Speed range (rpm)	Drum diameter (mm/in)	Length (mm/in)	Weight (kg/lbs)	Operating weight (t/lbs)
Cone Crusher	6,320 - 10,112 / 4,661 - 7,458	36 - 100	600 / 26.6	1,300 / 51.2	376 / 827	3 - 10 / 6,600 - 22,000

Package consists of: cone crusher bucket

Optional adapter systems on request.

















Note: Other attachments and adapters from other manufacturers on request

We reserve the right to amend specifications without prior notice! • www.kinshofer.com

TR11NOX

Attachments for Tiltrotators

SK

Attachments for Tiltrotators

Tiltrotator TR	Tiltrotator TR11NOX							
Туре	Breakout force max. (ISO)	Tilt angle	Tilt torque	Rotation torque	Weight	Operating weight		
	(kN/lbf)	(°)	(kNm / ft. lbs)	(kNm / ft.lbs)	(from kg / lbs)	(t / lbs)		
TR11NOX	75 / 16,500	2 x 50°	16 / 11,800 constant	7.5 / 5,531	320 / 704	6 - 11 / 13,200 - 24,200		

Standardpackage: TR11NOX, upper bracket direct mount, quick coupler system S-Lock, NOX-Control NOXProp+

Other adapter, quick coupler & control systems on request.

Gripper module

Туре	Opening	Closing	Load	Weight
		force	capacity	
	(mm/in)	(kN/lbf)	(kg/lbs)	(from kg/lbs)
TRG11	644 / 25.4	10 / 2,200	500 / 1,100	77 / 169
F11H	644 / 25.4	10 / 2,200	500 / 1,100	131 / 288

Package consists of: gripper / gripper with integrated adapter

Other adapter systems on request.

Profile buckets

Туре	Bucket types	Width	Volume	Weight
		(mm/in)	(liter/c.y.)	(kg/lbs)
SKK12-250	trench bucket	300 / 12	250 / 0.327	110 / 243
SKD10-200	digging bucket	450 / 18	200 / 0.262	130 / 287
SKD10-270	digging bucket	600 / 24	270 / 0.353	160 / 353
SKD10-395	digging bucket	900 / 36	395 / 0.517	220 / 485
SKP12-475	grading bucket	1,300 / 52	475 / 0.621	280 / 617

Package consists of: grading bucket / cable bucket, adapter system S-Lock (S45)

Other bucket types, widths or volumes on request.

Levelling bars with roller

AVB 8-1800 1,800 / 70		
	.9 200 / 440	<8 / <17,600
AVB 8-2100 2,100 / 82	.7 300 / 660	<8 / <17,600
AVB 8-2200 2,200 / 86	6.6 420 / 924	<8 / <17,600

Package consists of: levelling bar with roller, adapter system S-Lock (S50)

Other adapter systems on request.

Fork tines					
Туре	Tine adjustment	Load capacity max.	Width	Weight	Operating weight
		(kg/lbs)	(mm/in)	(kg/lbs)	(t/lbs)
GAF8	mechanical	1,900 / 4,180	1,200 / 47.2	190 / 418	6 - 8 / 13,200 - 17,600
GAH8	hydraulically	1,900 / 4,180	1,200 / 47.2	210 / 462	6 - 8 / 13,200 - 17,600
GAF12	mechanical	2,500 / 5,500	1,200 / 47.2	200 / 440	9 - 12 / 19,800 - 26,400
GAH12	hydraulically	2,500 / 5,500	1,200 / 47.2	220 / 484	9 - 12 / 19,800 - 26,400

Package consists of: fork tines, frame with adapter system S-Lock (S50)

Other adapter systems on request.

Cone crusher bucket

Туре	Rotation torque	Speed range	Drum diameter	Length	Weight	Operating weight
	(Nm/ft. lbs)	(rpm)	(mm/in)	(mm/in)	(kg/lbs)	(t/lbs)
Cone Crusher	6,320 - 10,112 / 4,661 - 7,458	36 - 100	600 / 26.6	1,300 / 51.2	376 / 827	3 - 10 / 6,600 - 22,000

Package consists of: cone crusher bucket

Optional adapter systems on request.





	iyhe
	D11TR-50 HPX
步	D11TR-50
	Package consis

Type

Available as an option: 4-Grip

Demolition and sorting grabs with

Other adapter systems on request.

Multi purpose grabs with <i>HPXdrive</i> or hydraulic cylinder										
Туре	Width	Opening	Volume	Weight	Operating weight (t/lbs)	Load capacity form locking	Closing force (kN/lbf)			
	(mm/in)	(mm/in)	(liter/c.y.)	(kg/lbs)	· · ·	(kg/lbs)	(KIN/IDI)			
A11TR-50 HPX	500 / 19.7	1,545 / 60.8	210 / 0.27	365 / 803	7 - 12 / 15,400 - 26,400	2,500 / 5,500	15.3 / 3,366			
A11TR-50	500 / 19.7	1,650 / 65	175 / 0.23	310 / 682	7 - 12 / 15,400 - 26,400	2,500 / 5,500	25 / 5,500			
Package consist	Package consists of: multi purpose grab, hydraulic block for HPX, adapter system S-Lock (S50)									

Available as an option: 4-Grip

Other adapter systems on request.

Туре	Width	Opening	Volume	Weight	Operating weight	Load capacity form locking	Closing force
	(mm/in)	(mm/in)	(liter/c.y.)	(kg/lbs)	(t/lbs)	(kg/lbs)	(kN/lbf)
C11TR-40 HPX	400 / 15.8	1,250 / 49.2	145 / 0.19	265 / 583	5 - 11 / 11,000 - 24,200	3,000 / 6,600	22 / 4,840
C11TR-50 HPX	500 / 19.7	1,250 / 49.2	180 / 0.24	295 / 649	5 - 11 / 11,000 - 24,200	3,000 / 6,600	22 / 4,840
C11TR-60 HPX	600 / 23.6	1,250 / 49.2	220 / 0.29	315 / 693	5 - 11 / 11,000 - 24,200	3,000 / 6,600	22 / 4,840
Package consist	s of: clamshell	bucket bydrau	ilic block for F	-IPX adapters	vstem S-Lock (S50)		

Other adapter systems on request.

4-Grip							
Туре		Fo	For grab types		Load capacity	Weight	Operating weight
					(kg/lbs)	(kg/lbs)	(t/lbs)
KM 685-05-D06/09-A06/09		D11TR & A11TR			900 / 1,980	28 / 61	<11 / <24,200
Multi-Grip							
Туре	Width	Opening	Volume	Weight	Operating weight	Load capacity	Closing force
	(mm/in)	(mm/in)	(m²/cord)	(kg/lbs)	(t/lbs)	(kg/lbs)	(kN/lbf)
MG12	454 / 17.8	1,496 / 58.9	0.26 / 0.17	312 / 686	9 - 14 / 19,800 - 30,800	6,000 / 13,200	22 / 4,840

Туре		F	or grab types	I	Load capacity	Weight	Operating weight
					(kg/lbs)	(kg/lbs)	(t/lbs)
KM 685-05-D0	06/09-A06/09	D	11TR & A11TR		900 / 1,980	28 / 61	<11 / <24,200
Multi-Grip							
Туре	Width	Opening	Volume	Weight	Operating weight	Load capacity	Closing force
	(mm/in)	(mm/in)	(m²/cord)	(kg/lbs)	(t/lbs)	(kg/lbs)	(kN/lbf)
MG12	454 / 17.8	1,496 / 58.9	0.26 / 0.17	312 / 686	9 - 14 / 19,800 - 30,800	6,000 / 13,200	22 / 4,840

Other adapter systems on request.

Compactor wheel				
Туре	Diameter compactor wheel	Width compactor wheel	Weight	Operating weight
	(mm/in)	(mm/in)	(kg/lbs)	(t/lbs)
KRC2-600	600 / 23.6	600 / 23.6	340 / 748	4 - 8 / 8,800 - 17,600
KRC3-600	700 / 27.6	600 / 23.6	360 / 792	8 - 14 / 17,600 - 30,800

Package consists of: compactor wheel

Optional adapter systems and other widths on request.

Note: Other attachments and adapters from other manufacturers on request





orting grabs with <i>HPXdrive</i> or hydraulic cylinder										
Width	Opening	Volume	Weight	Operating weight	Load capacity form locking	Closing force				
(mm/in)	(mm/in)	(liter/c.y.)	(kg/lbs)	(t/lbs)	(kg/lbs)	(kN/lbf)				
520 / 20.5	1,545 / 60.8	220 / 0.29	360 / 792	7 - 12 / 15,400 - 26,400	2,500 / 5,500	15.3 / 3,366				
520 / 20.5	1,665 / 65.6	165 / 0.22	305 / 671	7 - 12 / 15,400 - 26,400	2,500 / 5,500	24 / 5,280				

nsists of: demolition and sorting grab, hydraulic block for HPX, adapter system S-Lock (S50)

Package consists of: Multi-Grip, adapter system S-Lock (S50)

We reserve the right to amend specifications without prior notice! • www.kinshofer.com

TR14NOX

Attachments for Tiltrotators

Attachments for Tiltrotators

Tiltrotator TR	14NOX					
Туре	Breakout force max. (ISO)	Tilt angle	Tilt torque	Rotation torque	Weight	Operating weight
	(kN/lbf)	(°)	(kNm / ft. lbs)	(kNm / ft.lbs)	(from kg / lbs)	(t / lbs)
TR14NOX	110 / 24,200	2 x 50°	31 / 22,863 constant	11 / 8,113	485 / 1,067	10 - 14 / 22,000 - 30,800

Standardpackage: TR14NOX, upper bracket direct mount, quick coupler system S-Lock, NOX-Control NOXProp+

Other adapter, quick coupler & control systems on request.

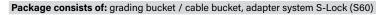
Gripper module Type Onening

Туре	Opening	Closing	Load	Weight
		force	capacity	
	(mm/in)	(kN/lbf)	(kg/lbs)	(from kg/lbs)
TRG19	734 / 28.9	18.5 / 4,070	900 / 1,980	127 / 279
F19H	734 / 28.9	18.5 / 4,070	900 / 1,980	265 / 583

Package consists of: gripper / gripper with integrated adapter

Other adapter systems on request.

Profile buckets		_		_
Туре	Bucket types	Width	Volume	Weight
		(mm/in)	(liter/c.y.)	(kg/lbs)
SKK14-300	trench bucket	500 / 20	300 / 0.392	140 / 309
SKD16-550	digging bucket	900 / 36	550 / 0.719	325 / 717
SKD16-610	digging bucket	1,000 / 42	610 / 0.798	380 / 838
SKP14-600	grading bucket	1,600 / 64	600 / 0.785	390 / 860



Other bucket types, widths or volumes on request.

Levelling bars with roller							
Туре	Width	Weight	Operating weight				
	(mm/in)	(kg/lbs)	(t/lbs)				
AVB 24-2500	2,500 / 98.4	420 / 924	<24 / <52,800				
AVB 24-2700	2,700 / 106.3	470 / 1,034	<24 / <52,800				
	* 1 11 11 11 1						

Package consists of: levelling bar with roller, adapter system S-Lock (S60)

Other adapter systems on request.

Туре	Tine	Load capacity	Width	Weight	Operating
	adjustment	max.			weight
		(kg/lbs)	(mm/in)	(kg/lbs)	(t/lbs)
GAF18	mechanical	4,000 / 8,800	1,200 / 47.2	340 / 748	13 - 18 / 28,600 - 39,600
GAH18	hydraulically	4,000 / 8,800	1,200 / 47.2	340 / 748	13 - 18 / 28,600 - 39,600

Other adapter systems on request.





Demolition and sorting grabs								
Туре	Width	0						
	(mm/in)	(1						
D14TR-60	600 / 23.6	1,5						
Package consi	sts of: demolition	n and						
Other adaptor a	votomo on roque	ot						

Other adapter systems on request.

Туре	Width	Opening	Volume	Weight	Operating weight	Load capacity	Closing force			
	(mm/in)	(mm/in)	(liter/c.y.)	(kg/lbs)	(t/lbs)	(kg/lbs)	(kN/lbf)			
A14TR-60	600 / 23.6	1,890 / 74.4	260 / 0.34	510 / 1,122	11 - 14 / 24,200 - 30,800	3,000 / 6,600	30 / 6,600			
Package cons	ists of: multi pur	Package consists of: multi purpose grab, adapter system S-Lock (S60)								

Clamshell buc	:ket						
Туре	Width	Opening	Volume	Weight	Operating weight	Load capacity	Closing force
	(mm/in)	(mm/in)	(liter/c.y.)	(kg/lbs)	(t/lbs)	(kg/lbs)	(kN/lbf)
C14TR-60	600 / 23.6	1,645 / 64.7	245 / 0.32	510 / 1,122	11 - 14 / 24,200 - 30,800	4,500 / 9,900	39 / 8,580
Package cons	ists of: clamshell	bucket, adapte	er system S-L	ock (S60)			
Other adapter	systems on reque	est.					

Multi-Grip									
Туре	Width	Opening	Volume	Weight	Operating weight	Load capacity	Closing force		
	(mm/in)	(mm/in)	(m²/cord)	(kg/lbs)	(t/lbs)	(kg/lbs)	(kN/lbf)		
MG16	531 / 20.9	1,822 / 71.7	0,36 / 0.24	474 / 1,043	12 - 18 / 26,400 - 39,600	8,000 - 17,600	27 / 5,940		
Package consist	Package consists of: Multi-Grip, adapter system S-Lock (S60)								
Other adapter sys	Other adapter systems on request.								

Туре	Diameter compactor wheel	Width compactor wheel	Weight	Operating weight
	(mm/in)	(mm/in)	(kg/lbs)	(t/lbs)
KRC3-600	700 / 27.6	600 / 23.6	360 / 792	8 - 14 / 17,600 - 30,800

Optional adapter systems and other widths on request.









Version: 2024-V1



pening	Volume	Weight	Operating weight	Load capacity	Closing force
mm/in)	(liter/c.y.)	(kg/lbs)	(t/lbs)	(kg/lbs)	(kN/lbf)
55 / 61.2	260 / 0.34	400 / 880	11 - 14 / 24,200 - 30,800	3,000 / 6,600	30 / 6,600

d sorting grab, adapter system S-Lock (S60)

Note: Other attachments and adapters from other manufacturers on request

We reserve the right to amend specifications without prior notice! • www.kinshofer.com

TR19NOX

Attachments for Tiltrotators

Attachments for Tiltrotators

Tiltrotator TR	I9NOX					
Туре	Breakout force max. (ISO)	Tilt angle	Tilt torque	Rotation torque	Weight	Operating weight
	(kN/lbf)	(°)	(kNm / ft. lbs)	(kNm / ft.lbs)	(from kg / lbs)	(t / lbs)
TR19NOX	150 / 33,000	2 x 50°	40.5 / 29,869 constant	12 / 8,850	580 / 1,267	14 - 19 / 30,800 - 41,800

Standardpackage: TR19NOX, upper bracket direct mount, quick coupler system S-Lock, NOX-Control NOXProp+

Other adapter, quick coupler & control systems on request.

Gripper module				
Туре	Opening	Closing	Load	Weight
	(mm/in)	force (kN/lbf)	capacity (kg/lbs)	(from kg/lbs)
TRG19	734 / 28.9	18.5 / 4,070	900 / 1,980	127 / 279
F19H	734 / 28.9	18.5 / 4,070	900 / 1,980	165 / 363
RR-TRG19	822 / 32.4	30.1 / 6,622	5,000 / 11,000	170 / 374

Package consists of: gripper / gripper with integrated adapter

Other adapter systems on request.

Profile buckets					
Туре	Bucket types	Width	Volume	Weight	
		(mm/in)	(liter/c.y.)	(kg/lbs)	-
SKK22-400	trench bucket	600 / 24	400 / 0.523	285 / 628	
SKD18-700	digging bucket	900 / 36	700 / 0.916	440 / 970	
SKD18-770	digging bucket	1,000 / 42	770 / 1,007	495 / 1,091	
SKP18-750	grading bucket	1,700 / 64	750 / 0.981	380 / 838	

Package consists of: grading bucket / cable bucket, adapter system S-Lock (S60)

Other bucket types, widths or volumes on request.

Levelling bars with roller

Туре	Width (mm/in)	Weight (kg/lbs)	Operating weight (t/lbs)
AVB 24-2500	2,500 / 98.4	420 / 924	<24 / <52,800
AVB 24-2700	2,700 / 106.3	470 / 1,034	<24 / <52,800

Package consists of: levelling bar with roller, adapter system S-Lock (S60)


Other adapter systems on request.

Fork tines					
Туре	Tine adjustment	Load capacity max.	Width	Weight	Operating weight
		(kg/lbs)	(mm/in)	(kg/lbs)	(t/lbs)
GAF18	mechanical	4,000 / 8,800	1200 / 47.2	340 / 748	13 - 18 / 28,600 - 39,600
GAH18	hydraulically	4,000 / 8,800	1200 / 47.2	340 / 748	13 - 18 / 28,600 - 39,600
GAF20	mechanical	4,000 / 8,800	1200 / 47.2	420 / 924	19 - 20 / 41,800 - 44,000
GAH20	hydraulically	4,000 / 8,800	1200 / 47.2	420 / 924	19 - 20 / 41,800 - 44,000

Package consists of: fork tines, frame with adapter system S-Lock (S60)

Other adapter systems on request.





Demolition and sorting grabs

Туре

D19TR-60

D19TR-80

Other adapter systems on request.

Multi purpose	grabs						
Туре	Width	Opening	Volume	Weight	Operating weight	Load capacity	Closing force
	(mm/in)	(mm/in)	(liter/c.y.)	(kg/lbs)	(t/lbs)	(kg/lbs)	(kN/lbf)
A19TR-60	600 / 23.6	1,900 / 74.8	300 / 0.39	570 / 1,254	14 - 19 / 30,800 - 41,800	4,000 - 8,800	27 / 5,940
Package consi	i sts of: multi pur	nose grabi adai	nter system S	-l.ock (S60)			

Other adapter systems on request.

Clamshell buc	ket						
Туре	Width	Opening	Volume	Weight	Operating weight	Load capacity	Closing force
	(mm/in)	(mm/in)	(liter/c.y.)	(kg/lbs)	(t/lbs)	(kg/lbs)	(kN/lbf)
C19TR-60	600 / 23.6	1,655 / 65.1	245 / 0.32	575 / 1,262	14 - 19 / 30,800 - 41,800	4,500 / 9,900	42 / 9,240
				1 (2.5.5)			

Other adapter systems on request.

Туре	Width	Opening	Volume	Weight	Operating weight	Load capacity	Closing force
	(mm/in)	(mm/in)	(m²/cord)	(kg/lbs)	(t/lbs)	(kg/lbs)	(kN/lbf)
MG16	531 / 20.9	1,822 / 71.7	0.36 / 0.24	474 / 1,043	12 - 18 / 26,400 - 39,600	8,000 / 17,600	27 / 5,940
MG20	531 / 20.9	2,279 / 89.7	0.52 / 0.35	560 / 1,232	16 - 22 / 35,200 - 48,400	10,000 / 22,000	33 / 7,260
Package cor	nsists of: Multi-Gri	o, adapter syste	em S-Lock (Se	60)			

Other adapter systems on request.

Туре	Diameter	Width	Weight	Operating
	compactor wheel	compactor wheel		weight
	(mm/in)	(mm/in)	(kg/lbs)	(t/lbs)
KRC4-600	1000 / 39.4	600 / 23.6	800 / 1,760	14 - 20 / 30,800 - 44,00

Note: Other attachments and adapters from other manufacturers on request

We reserve the right to amend specifications without prior notice! • www.kinshofer.com

Version: 2024-V1

TR19NOX

Opening	Volume	Weight	Operating weight	Load capacity	Closing force
(mm/in)	(liter/c.y.)	(kg/lbs)	(t/lbs)	(kg/lbs)	(kN/lbf)
1550 / 61	225 / 0.29	450 / 990	14 - 19 / 30,800 - 41,800	4000 / 8,800	32 / 7,040
1550 / 61	300 / 0.39	500 / 1,100	14 - 19 / 30,800 - 41,800	4000 / 8,800	27 / 5,940
1870 / 73.6	500 / 0.65	595 / 1,309	14 - 19 / 30,800 - 41,800	4000 / 8,800	25 / 5,500
	(mm/in) 1550 / 61 1550 / 61	(mm/in) (liter/c.y.) 1550 / 61 225 / 0.29 1550 / 61 300 / 0.39	(mm/in) (liter/c.y.) (kg/lbs) 1550 / 61 225 / 0.29 450 / 990 1550 / 61 300 / 0.39 500 / 1,100	weight (mm/in) (liter/c.y.) (kg/lbs) (t/lbs) 1550 / 61 225 / 0.29 450 / 990 14 - 19 / 30,800 - 41,800 1550 / 61 300 / 0.39 500 / 1,100 14 - 19 / 30,800 - 41,800 1870 / 73 6 500 / 0.65 595 / 1 309 14 - 19 /	weight (mm/in) capacity (kg/lbs) 1550 / 61 225 / 0.29 450 / 990 14 - 19 / 30,800 - 41,800 4000 / 8,800 1550 / 61 300 / 0.39 500 / 1,100 14 - 19 / 30,800 - 41,800 4000 / 8,800 1870 / 73.6 500 / 0.65 595 / 1309 14 - 19 / 30,800 - 41,800 4000 / 8,800

Package consists of: demolition and sorting grab, adapter system S-Lock (S60)

Package consists of: clamshell bucket, adapter system S-Lock (S60)

Optional adapter systems and other widths on request.

TR25NOX

Attachments for Tiltrotators

Attachments for Tiltrotators

Tiltrotator TR2	25NOX					
Туре	Breakout force max. (ISO)	Tilt angle	Tilt torque	Rotation torque	Weight	Operating weight
	(kN/lbf)	(°)	(kNm / ft. lbs)	(kNm / ft.lbs)	(from kg / lbs)	(t / lbs)
TR25NOX	170 / 37,400	2 x 50°	51,7 / 38,129 constant	15 / 11,063	860 / 1,892	19 - 25 / 41,800 - 55,000

Standardpackage: TR25NOX, upper bracket direct mount, quick coupler system S-Lock, NOX-Control NOXProp+

Other adapter, quick coupler & control systems on request.

Gripper module				
Туре	Opening	Closing	Load	Weight
		force	capacity	
	(mm/in)	(kN/lbf)	(kg/lbs)	(from kg/lbs)
TRG25	1137 / 44.8	19.5 / 4,290	1300 / 2,860	224 / 493
F25H	1137 / 44.8	19.5 / 4,290	1300 / 2,860	265 / 583
RR-TRG25	822 / 32.4	30.1 / 6,622	5,000 / 11,000	187 / 411

Package consists of: gripper / gripper with integrated adapter

Other adapter systems on request.

Profile buckets					
Туре	Bucket types	Width	Volume	Weight	
		(mm/in)	(liter/c.y.)	(kg/lbs)	4
SKK22-400	trench bucket	600 / 24	400 / 0.523	320 / 705	
SKD20-850	digging bucket	900/36	850 / 1,112	550 / 1,213	
SKD22-1100	digging bucket	1,000 / 42	1,100 / 1,439	850 / 1,874	
SKP22-1100	grading bucket	1,800 / 72	1,100 / 1,439	460 / 1,014	

Package consists of: grading bucket / cable bucket, adapter system S-Lock (S70)

Other bucket types, widths or volumes on request.

er	ı rol	with	bars	lina	Level
J	1101	WILLI	Dais	uu s	LCVCI

Width	Weight	Operating weight
(mm/in)	(kg/lbs)	(t/lbs)
2,500 / 98.4	420 / 924	<24 / <52,800
2,700 / 106.3	470 / 1,034	<24 / <52,800
	(mm/in) 2,500 / 98.4	(mm/in) (kg/lbs) 2,500 / 98.4 420 / 924

Package consists of: levelling bar with roller, adapter system S-Lock (S70)

Other adapter systems on request.

Fork tines					
Туре	Tine adjustment	Load capacity max.	Width	Weight	Operating weight
		(kg/lbs)	(mm/in)	(kg/lbs)	(t/lbs)
GAF20	mechanical	4,000 / 8,800	1,200 / 47.2	420 / 924	19 - 20 / 41,800 - 44,000
GAH20	hydraulically	4,000 / 8,800	1,200 / 47.2	420 / 924	19 - 20 / 41,800 - 44,000
GAF24	mechanical	4,000 / 8,800	1,200 / 47.2	440 / 968	21 - 24 / 46,200 - 52,800
GAH24	hydraulically	4,000 / 8,800	1,200 / 47.2	440 / 968	21 - 24 / 46,200 - 52,800

Package consists of: fork tines, frame with adapter system S-Lock (S70)

Other adapter systems on request.





Demolition and sorting grabs							
Туре	Width	Opening	Volume	Weight	Operating weight	Load capacity	Closing force
	(mm/in)	(mm/in)	(liter/c.y.)	(kg/lbs)	(t/lbs)	(kg/lbs)	(kN/lbf)
D25TR-84	840 / 33.1	1,890 / 74.4	380 / 0.50	725 / 1,595	18 - 25 / 39,600 - 55,000	5,000 / 11,000	42 / 9,240
D25TR-100	1,000 / 39.4	1,890 / 74.4	450 / 0.59	770 / 1,694	18 - 25 / 39,600 - 55,000	5,000 / 11,000	42 / 9,240

Package consists of: demolition and sorting grab, adapter system S-Lock (S70)

Other adapter systems on request.

Туре	Width	Opening	Volume	Weight	Operating weight	Load capacity	Closing force
	(mm/in)	(mm/in)	(liter/c.y.)	(kg/lbs)	(t/lbs)	(kg/lbs)	(kN/lbf)
A25TR-70	700 / 26.6	2,038 / 80.2	400 / 0.52	815 / 1,793	18 - 25 / 39,600 - 55,000	5,000 / 11,000	38 / 8,360

Other adapter systems on request.

Туре	Width	Opening	Volume	Weight	Operating weight	Load capacity	Closing force
	(mm/in)	(mm/in)	(m²/cord)	(kg/lbs)	(t/lbs)	(kg/lbs)	(kN/lbf)
MG20	531 / 20.9	2,279 / 89.7	0.52 / 0.35	560 / 1,232	16 - 22 35,200 - 48,400	10,000 / 22,000	33 / 7,260

Other adapter systems on request.

Туре	Diameter compactor wheel	Width compactor wheel	Weight	Operating weight
	(mm/in)	(mm/in)	(kg/lbs)	(t/lbs)
KRC4-800	1,000 / 39.4	800 / 31.5	900 / 1,980	14 - 20 / 30,800 - 44,00
Package consists	of: compactor wheel			

Optional adapter systems and other widths on request.



R-TRG





Note: Other attachments and adapters from other manufacturers on request

We reserve the right to amend specifications without prior notice! - www.kinshofer.com

Version: 2024-V1

TR25NOX

Note: Other attachments and adapters from other manufacturers on request

KMS-S & KHS-S

Quick Couplers System S-Lock

NOX Tiltrotators

Mechanic Quick Couple	ers KMS-S		
Туре	Locking	Weight (kg / lbs)	Operating weight (t / lbs)
KMS30S-150	mechanic	18 / 40	0.5 - 2 / 1,100 - 4,400
KMS30S-180	mechanic	18 / 40	0.5 - 2 / 1,100 - 4,400
KMS40S	mechanic	50 / 121	2 - 6 / 4,400 - 13,200
KMS45S	mechanic	90 / 198	6 - 11 / 13,200 - 24,200
KMS50S	mechanic	88 / 194	6 - 11 / 13,200 - 24,200
KMS60S	mechanic	181 / 398	10 - 18 / 22,000 - 39,600
KMS70S	mechanic	298 / 656	18 - 30 / 39,600 - 66,000



Package consists of: mechanic quick coupler, socket

Hydraulic Quick Couplers KHS-S

Туре	Locking	Weight	Operating weight
		(kg / lbs)	(t / lbs)
KHS30S-150	mechanic	15 / 33	0.5 - 2 / 1,100 - 4,400
KHS30S-180	mechanic	15 / 33	0.5 - 2 / 1,100 - 4,400
KHS40S	mechanic	50 / 121	2 - 6 / 4,400 - 13,200
KHS45S	mechanic	90 / 198	6 - 11 / 13,200 - 24,200
KHS50S	mechanic	88 / 194	6 - 11 / 13,200 - 24,200
KHS60S	mechanic	183 / 403	10 - 18 / 22,000 - 39,600
KHS70S	mechanic	300 / 660	18 - 30 / 39,600 - 66,000

Package consists of: hydraulic quick coupler

KHS03L HD-KHS08L installation set basic

Installation sets for hydraulic quick couplers KHS-S Туре Description KHS03L HD-KHS08L installation set safety incl. KHS control unit

incl. unlockable flip switch (hold to run)

Accessories		
Туре	Description	Operating weight (t / lbs)
KM 685 06 KSW01 hook	load hook for KMS / KHS30S	1 / 2,200
KM 685 06 KSW03 hook 3t	load hook for KMS / KHS40S	3 / 6,600
KM 685 06 KSW08 hook	load hook for KMS / KHS45S & KMS / KHS50S	5 / 11,000
KM 685 06 KSW10 hook	load hook for KMS / KHS60S	8 / 17,600
KM 685 06 KSW21 hook	load hook for KMS / KHS70S	10 / 22,000

Requirements of carrier machine for KHS-S

	KHS30S / KHS40S / KHS45S / KHS50S	KHS60S / KHS70S (bar / psi)
Operating pressure (to be set at excavator):	-	160 - 300 / 2,320 - 4,350
Hydraulic system:	one double-acting hydraulic circuit	one double-acting hydraulic circuit with safety switch (permanent pressure close)
Note:	excavator needs to be equ	ipped with quick coupler control



Unlockable flip KHS Control switch







Warranty

Order- / Offerform 1/2

TR-NOX



Order **NOX**

			Date:		
			Contact:		
			Email:		
			Tel.:		
			Fax:		
r: Delivery ad	ldress	same as above			
			Contact:		
			City:		
			Country:		
R/CARRIE	R MACHINE INFORM	ATION			
			Model:		
ction:			Operating weight:		
	tracked	wheeled	Voltage:	12V	24V
	shield control	wheel/track control	Drive selector switcl	h: left	right
NFORMAT	ION (only required for NC	OXProp & NOXProp+)			
lard design			Please select roller/b	outton combina	tion:
00	000		0000	Standard des 2x prop roller,	ign : 7x s/w buttons
				left	right
Front	x		0000	F-N-R 2x prop roller, switch	: 6x s/w buttons; 1x drive select
				left	right
0			00	add. prop 3x prop roller,	; 5x s/w buttons
2				left	right
	20		O'CO	add. prop & F 3x prop roller, switch	-N-R ; 4x s/w buttons; 1x drive select
Back				left	right
Shear line)	ATION (Please fill in com	pletely)	If additional circuits e.g. tilt circuit, etc. Additional hydra Additional hydra Other:	aulic circuit 1:	ease specify:

EXC

Manufacturer: Model: Year of construction: Operating weight: Type: tracked wheeled Control: shield control wheel/track control Drive selector switch: left right	CLIENT/DEALER DATA				
ZiP/City:	Client/Dealer:	Date:			
Country: India India India In case of order: Delivery address is name as above Contact: India Clent/Delivery address is name as above Contact: India Street: India Contact: India Visit of construction: India India Operating weight: India Visit of construction: India wheeld While selector switch: India Visit of india wheeld/track control Wheeld/track control Wisit Selector switch: India JOYSTICK INFORMATION (only required for NOXProp & NOXProp): Places select roller/builton containsion: Sindard design India India India India India India India India India India India India India India <td< td=""><th>Street:</th><td>Contact:</td></td<>	Street:	Contact:			
Customer ne:	ZIP/City:	Email:			
In case of order:	Country:	Tel.:			
Client/Dealer:	Customer no.:	Fax:			
Client/Dealer:	In case of order: Delivery address same as above				
ZIP: Country: EXCAVATOR/CARRIER MACHINE INFORMATION Manufacture: Made: Yoar of construction: Intacked Type: Intacked Control: wheelded Operating weight: IV Vitage: IV Operating weight: IV O		Contact:			
EXCAUTOR/CARRIER MACHINE INFORMATION Manufacturer: Year of construction: Type: Control: ashield control wheeld OVSTICK INFORMATION (only required for NOXProp & NOXProp) NOXProp standard design Image: 12V Image:	Street:	City:			
Mandracturer: Year of construction: Tracked wheeled Operating weight: 12V 24V Control: ishield control wheeled Drive selector switch: ishift right DYSTICK INFORMATION (only required for NOXProp & NOXProp) NOXProp standard design Image: Select roller/button combination: Fort Standard design Standard design Image: Select roller/button combination: Image: Select roller/button combination: Image: Select roller/button combination: Image: Select roller/button combination: Image: Select roller/button combination: Standard design Image: Select roller/button combination: Image: Select roller/button combination: Image: Select roller/button combination: Standard design Image: Select roller/button: Select roller/button: Select roller/button: Select roller/button: Select roller/button: Select roller/button: Select roll	ZIP:	Country:			
Year of construction: Operating weight: Type: tracked Wheeled Voltage: Voltage: 12V Outroit: shield control Wheel/track control Please select roller/button combination: Standard design Please select roller/button combination: Image: Init in the init init init init init init init ini	EXCAVATOR/CARRIER MACHINE INFORMATION				
Year of construction: Operating weight: Type: tracked Wheeled Voltage: Voltage: 12V Outroit: shield control Wheel/track control Please select roller/button combination: Standard design Please select roller/button combination: Image: Init in the init init init init init init init ini	Manufacturer	Model			
Type: I tracked wheeled Voltage: IzV 24V Control: shield control wheeld/tack control Drive selector switch: left right JOYSTICK INFORMATION (only required for NOXProp & NOXProp+) NOXProp standard design Please select roller/button combination: Image:					
Control: shield control whee//track control Drive selector switch: left inght JOYSTICK INFORMATION (only required for NOXProp & NOXProp) NOXProp standard design Standard design Move provide: regint selector switch: left inght Front Selector					
JOYSTICK INFORMATION (only required for NOXProp & NOXProp + NOXProp standard design Please select roller/Duttion combination: Image: Standard design 2: prop roller; 7x s/w buttons; 1x drive selector Image: Standard design 2: prop roller; 7x s/w buttons; 1x drive selector Image: Standard design 2: prop roller; 7x s/w buttons; 1x drive selector Image: Standard design 2: prop roller; 7x s/w buttons; 1x drive selector Image: Standard design 2: prop roller; 7x s/w buttons; 1x drive selector Image: Standard design 2: prop roller; 7x s/w buttons; 1x drive selector Image: Standard design 2: prop roller; 7x s/w buttons; 1x drive selector Image: Standard design 3: prop roller; 7x s/w buttons; 1x drive selector Image: Standard design 3: prop roller; 7x s/w buttons; 1x drive selector Image: Standard design 3: prop roller; 7x s/w buttons; 1x drive selector Image: Standard design 3: prop roller; 7x s/w buttons; 1x drive selector Image: Standard design 3: prop roller; 7x s/w buttons; 1x drive selector Image: Standard design 3: prop roller; 7x s/w buttons; 1x drive selector Image: Standard design 3: prop roller; 7x s/w buttons; 1x drive selector Image: Standard design 3: prop roller; 7x s/w buttons; 1x drive selector <		,][
NOXProp standard design Please select rolle/Just combination: Image: Select rolle/Just combination: Standard design Image: Select rolle/Just combination: Image: Select rolle/Just combination: Image: Select rolle/Just comporter for the roll roll roll roll roll roll roll rol					
Image: Serie of the serie	JOYSTICK INFORMATION (only required for NOXProp & NOXProp+)				
2x prop roller; 7x s/w buttons	NOXProp standard design	Please select roller/button combination:			
Image: Second		Standard design			
Front Front Front Front Front Front Front Front Image: Strain Str		2x prop roller; 7x s/w buttons			
Front Front Front Front Front Front Front Front Image: Strain Str					
Front					
Front switch I left inght add, prop add, prop 3x prop roller; 5x s/w buttons; inght add, prop inght add, prop roller; 4x s/w buttons; tx drive selector switch inght back inght					
add. prop Back Back add. prop add. prop add. prop add. prop add. prop add. prop add. prop & F-N-R 3x prop roller; 4x s/w buttons; 1x drive selector switch add. prop & F-N-R 3x prop roller; 4x s/w buttons; 1x drive selector switch add. prop & F-N-R 3x prop roller; 4x s/w buttons; 1x drive selector switch add. prop & F-N-R 3x prop roller; 4x s/w buttons; 1x drive selector switch add. prop & F-N-R 3x prop roller; 4x s/w buttons; 1x drive selector switch add. prop & F-N-R 3x prop roller; 4x s/w buttons; 1x drive selector switch add. prop & F-N-R 3x prop roller; 4x s/w buttons; 1x drive selector switch add. prop & F-N-R 3x prop roller; 4x s/w buttons; 1x drive selector switch add. prop & F-N-R 3x prop roller; 4x s/w buttons; 1x drive selector switch add. prop & F.N-R 3x prop roller; 4x s/w buttons; 1x drive selector switch add. prop & F.N-R 3x prop roller; 4x s/w buttons; 1x drive selector add. prop & F.N-R add. prop & F.N-R switch add. prop & F.N-R <th>Front</th> <td></td>	Front				
3x prop roller; 5x s/w buttons add. prop & F-N-R 3x prop roller; 4x s/w buttons; 1x drive selector add. prop & F-N-R 3x prop roller; 4x s/w buttons; 1x drive selector witch i left i right Additional circuits are existing, please specify: e.g. tilt circuit, etc. Additional hydraulic circuit 1: i drive free return line; i Grab rotation i Grab rotation i Grab rotation		left right			
3x prop roller; 5x s/w buttons add. prop & F-N-R 3x prop roller; 4x s/w buttons; 1x drive selector add. prop & F-N-R 3x prop roller; 4x s/w buttons; 1x drive selector witch i left i right Additional circuits are existing, please specify: e.g. tilt circuit, etc. Additional hydraulic circuit 1: i drive free return line; i Grab rotation i Grab rotation i Grab rotation					
Image: Section of the sec					
Back Back add. prog & F-N-B \$\$ prop roller; 4x s/w buttons; 1x drive selector switch I left right HYDRAULIC INFORMATION (Please fill in completely) If additional circuits are existing, please specify: e.g. tilt circuit, etc. Additional hydraulic circuit 1: Image: Complexity of the return line) Other: Other:	() ° ()				
Back 3x prop roller; 4x s/w buttons; tx drive selector switch left right HYDRAULIC INFORMATION (Please fill in completely) If additional circuits are existing, please specify: e.g. tilt circuit, etc. Additional hydraulic circuit 1: Grab rotation Ouck coupler Ouck coupler		left right			
Back 3x prop roller; 4x s/w buttons; tx drive selector switch left right HYDRAULIC INFORMATION (Please fill in completely) If additional circuits are existing, please specify: e.g. tilt circuit, etc. Additional hydraulic circuit 1: Grab rotation Ouck coupler Ouck coupler		add. prop & F-N-R			
Back I left HYDRAULIC INFORMATION (Please fill in completely) If additional circuits are existing, please specify: e.g. tilt circuit, etc. Additional hydraulic circuit 1: Image: Complete transmission Image: Complete transmission<					
HYDRAULIC INFORMATION (Please fill in completely) Image: specify in the specific in the sp	Back	switch			
Image: Hammer/shear (free return line) Image		left right			
Image: Provide the second					
e.g. tilt circuit, etc. Additional hydraulic circuit 1: Additional hydraulic circuit 2: Characteristic of the return line)	HYDRAULIC INFORMATION (Please fill in completely)				
e.g. tilt circuit, etc. Additional hydraulic circuit 1: Additional hydraulic circuit 2: Characteristic of the return line)					
Additional hydraulic circuit 1:					
Hammer/shear (free return line) Grab rotation Quick coupler Additional hydraulic circuit 2:		e.g. tilt circuit, etc.			
Hammer/shear (free return line)		Additional hydraulic circuit 1:			
Hammer/shear (free return line)					
Hammer/shear Grab rotation Quick coupler		Additional hydraulic circuit 2:			
Hammer/shear Grab rotation Quick coupler					
Hammer/shear Grab rotation Quick coupler		Other			
Drain line: left right	(free return line)				
		Drain line:			

JOY

NOX





HYE







Warranty Policy KINSHOFER NORTH AMERICA

KINSHOFER warrants its products against defects in material and workmanship for a period of two years from the date its products are available for shipment to the original purchaser.

No responsibility will be assumed by KINSHOFER for repairs or parts other than those provided or supplied by KINSHOFER.

This warranty is limited to the replacement of parts or repair of parts, if repairs are authorized by KINSHOFER.

It does not cover damages or defects due to normal wear and tear, misuse, alteration or neglect.

KINSHOFER warrants that the products shall be delivered free of any claims of any third person by way of infringement, unless specifications are provided by the purchaser in which event the purchaser, holds KINSHOFER harmless against any claims which arise out of compliance with purchaser's specifications.

No other warranty is expressed or implied and KINSHOFER assumes no responsibility for consequential damages arising from the failure of the products for any reason whatsoever, nor does it extend any warranty for any damages, whatsoever, for improper storage or handling by purchaser prior to placing into service.

The purchaser shall determine the suitability for the product, for its use, and purchaser assumes all risks and liabilities in connection therewith.

Returned Goods Policy

KINSHOFER NORTH AMERICA

Upon written authorization, KINSHOFER products can be returned for credit, provided merchandise is unused and complete. The customer pays freight back and a credit will be issued to the customer account upon satisfactory receipt and inspection of the returned products. No return can be processed without the issuance of an RMA number by KINSHOFER. A 25% restocking fee will apply to all non-warranty related returns.

Warnings and Cautions

KINSHOFER NORTH AMERICA

Ensure the correct equipment is obtained and installed for the application. Ratings shown in KINSHOFER literature are applicable only to new products. Working load limits (load capacity) shown are the maximum load the product is authorized to support under normal environmental conditions. Shock loading and abnormal conditions must be taken into account when selecting products. Working load limits or safety factors for each KINSHOFER product may be affected by wear, misuse or environmental conditions. Regular inspections must be conducted to ensure the equipment continues to meet the most current revision of the published standard. Welding to any KINSHOFER products can be hazardous and should only be implemented after written permission from KINSHOFER.

KINSHOFER products are sold on the strict understanding that all product selection is the full responsibility of the purchaser. KINSHOFER accepts no liability for the use, misuse or incorrect application of its products.





Offer **DOX**

page 1/2 version 2023-V1

Please fill out completely and send to info@kinshofer.com or Fax +49 (0)8021 8899 37

TR-NOX

Order- / Offerform 2/2

				page 2/2 version 2023-V1
	CONFIGURATION			
	R045NOX (2.5-4.5t) R07NOX (4-7t) R11NOX (6-11t) R14NOX (10-14t) R19NOX (14-19t) R25NOX (19-25t)	Up	Direct mount (pinned to the carrier)	Sandwich (quick coupler on carrier side)
Lower quick coupler:				See See
hydraulic				
fully hydraulic	S-Lock (Volvo)	L-Lock (Lehnhoff)	D-Lock (Pin to Pin)	Steelwrist (Open-S)
			4 4	
	OilQuick	Verachtert	Liebherr	Other model
Type of quick coupler:				
Options: with lifting hook without lifting hook Gripper without lifting hook (hydraulic gripping unit)				
Standard Flow (70 l/m			PowerLine Electric rotary	feedthrough
Rotation sensor:	(available for TR	14/TR19/TR25)		
Machine control system:	Leica	Trimble Topco	n 🗌 Moba 🗌	Other:
WHICH ATTACHMENT SHOULD BE USED WITH THE NOX TILTROTATOR? Image: Constraint of the second s				
Additional attachments	5:			
	HINE SPECIFICATIONS Upper (dipper) A (mm): B (mm): C (mm): D (mm): E (mm): E (mm):	A B	wer (bucket) Same spe (mm): (mm): (mm): (mm): (mm):	ecs as upper
INSTALLATION				
KINSHOFER / authoriz	ed service partner:		By customer:	

Company:

Installer: Tel.:

Company:	
Installer:	
Tel.:	

	WW
1	Deu
	HG
	Hyd
	Har
	3124
	Tel.:

KINSHOFER

KINSHOFER Branches

Hauptsitz Deutschland:

KINSHOFER GmbH Raiffeisenstrasse 12 83607 Holzkirchen Tel.: +49 (0) 8021 88 99 0 Email: info@kinshofer.com www.kinshofer.com

Canada:

Canada: KINSHOFER North America 5040 Mainway Drive, Unit #11 Burlington, ON L7L 7G5 Tel.: +1 (905) 335-2856 Fax: +1 (905) 335-4529 Toll Free (North America): 1-800-268-9525 Email: sales-northamerica@kinshofer.com www.kinshofer.com

KINSHOFER Subsidiaries

Nederland: DEMAREC B.V. De Hork 32 NL-5431 NS Cuijk Tel.: +31 (0) 485 442300 Fax: +31 (0) 485 442120 info@demarec.com www.demarec.com

Australia:

Auger Torque Australia Pty Ltd. 481 Boundary Road, Darra Queensland 4076 Tel.: +61 (0) 7 3274 2077 Fax: +61 (0) 7 3274 5077 Email: sales@augertorque.com.au www.augertorque.com.au

United States of America:

Solesbee's LLC 2640 Jason Industrial Parkway Winston, GA 30187 Toll Free (North America): 1-800-419-8090 Email: sales@solesbees.com www.solesbees.com

Italia:

Cangini Benne S.r.l. Via Savio, 29/31 47027 IT-70056 Sarsina FC Tel.: +39 0547 698020 Fax: +39 0547 698021 Email: cangini@canginibenne.com /w.canginibenne.com

utschland:

draulikgreifer-Technologie GmbH ndorfer Weg 19 241 Ilsede +49 (0) 5172 41 00 90 Email: info@hgt-greifer.de www.hgt-greifer.de

United Kingdom: KINSHOFER UK Ltd.

Shipton Downs Farm Hazleton Cheltenham, Gloucestershire, GL54 4DX Tel.: +44 (0) 161 406 7046 Fax: +44 (0) 161 406 7014 Email: sales-uk@kinshofer.com www.kinshofer.com

United States of America: KINSHOFER USA 6420 Inducon Drive Suite G Suite G Sanborn, NY, 14132 Tel.: +1 (716) 731-4333 Toll Free (North America): 1-800-268-9525 Email: sales-usa@kinshofer.com www.kinshofer.com

Sverige: **RF System AB** Furutorpsgatan 6 SE-288 34 Vinslöv Tel.: +46 (0) 44 817 07

www.rf-system.se

Australia: **Doherty Couplers & Attachments Ltd.** PO Box 701, Annerley (Brisbane) QLD, 4103 Tel.: +61 1 800 057 021 Email: sales@dohertydirect.net www.dohertydirect.net

中国:

Auger Torque China CO., Ltd. Baozhan Rd, Tongyi Industry Zone Dongwu, Yinzhou, Ningbo China 315114 Tel.: + 86 (0) 574 8848 8181 Fax: + 86 (0) 574 8848 8687 Email: john.hu@attachmenttorque.com www.augertorque.com

Italia: Trevi Benne S.p.A.

Via Bergoncino, 18 IT-36025 Noventa Vicentina VI Tel.: +39 0444 760773 Fax: +39 0444 861182 Email: info@trevibenne.it www.trevibenne.it

CONTACT

France: KINSHOFER France S.A.R.L. 8 Bis, rue Gabriel Voisin, CS 40003 F-51688 Reims Cedex 2 Tel.: +33 (0) 3 88 39 55 00 Fax: +33 (0) 3 88 79 06 75 Email: sales-france@kinshofer.com www.kinshofer.com



KINSHOFER is an DVS ZERT is a registred trademark of DVS ZERT 'e.V., Düsseldorf.

Fax: +46 (0) 44 859 63 Email: info@rf-system.se

United Kingdom: Auger Torque Europe Limited Hazleton Cheltenham, GL54 4DX Tel.: +44 (0) 1451 861 652 Fax: +44 (0) 1451 861 660 Email: sales@augertorque.com www.augertorque.com

New Zealand: **Doherty Engineered Attachments Ltd.** PO Box 9339, Greerton Tauranga 3142 Tel.: +64 7 574 3000 Fax: +64 7 574 8030 Email: sales@dohertydirect.net www.dohertydirect.net

Italia:

Hammer S.r.l. Via Oleifici dell' Italia Meridionale, lotto G1 IT-70056 Molfetta BA Tel.: +39 080 337 5317 Email: info@hammereurope.com www.hammereurope.com

United Kingdom:

Prolec 25 Benson Road, Nuffield Industrial Estate Poole, BH17 0GB Tel.: +44 1202 441 000 Email: enquiries@prolec.co.uk prolec.co.uk

